Benefiting communities through delivering efficient financing for local government.

Ka whiwhi painga ngā hapori mā te whakarato pūtea tōtika ki ngā kaunihera.



Contents Ihirangi

34	Sustainability at LGFA
	Te toitūtanga kei te LGFA

40	Green, social and sustainability lending Ko te tuku pūtea taurewa mā te taiao, mā te hapori, mā te toitūtanga
	ma te toitutanga

/. /	/ ,	Corporate governance
44	+	Ārahitanga ā-rangato-pū

L /.	Managing risk
74	Ko te whakahaere tu-raru

04	Message from the Chair and Chief Executive
	He karere mai i te Toihau
	me te Tumuaki

Performance highlights Ko ngā tino hua

Performance against objectives Ko ngāwhakatutukinga ki ngā whāinga

About us Mō mātau

LGFA bonds on issue Ko ngā pūtea taurewa pūmau kua tukuna e te LGFA

Member councils Ko ngā kaunihera e noho mema ana

58 Financial statements Ngā taukī pūtea

Statement of comprehensive income	59
Statement of changes in equity	59
Statement of financial position	. 60
Statement of cash flows	6
Notes to financial statements	62
Auditor's report	83

Other disclosures He whākitanga anō

GRI Index Tāpiritanga GRI

Directory Rārangi tauwaea

> LGFA acknowledge the assistance of the Department of Internal Affairs translation service for our Te Reo translations.

Message from the Chair and Chief Executive

He karere mai i te Toihau me te Tumuaki

For the year ended 30 June 2021

2020-21 was a year of achievements with record profitability, record lending and issuance volumes, a credit rating upgrade to 'AAA' and CarbonZero certification. We welcomed new members and launched new products while successfully navigating the financing challenges arising from COVID-19.

On behalf of the directors and management of LGFA, we are pleased to record another period of strong financial and non-financial performance to 30 June 2021 and to highlight the following developments over the past year.

Strong Financial and Operational Performance

LGFA total interest income for the financial year of \$377.2 million was a 1.9% increase over the 2019-20 financial year result of \$370.2 million while net operating profit of \$12.0 million for the financial year was a 13.0% increase over the 2019-20 financial year result of \$10.6 million.

Both net interest income and operating profit were at record levels and exceeded the Statement of Intent (SOI) forecasts due to the larger than expected growth in council loans and the liquid asset portfolio (LAP). Higher interest rates increased income on the LAP and the introduction of standby facilities as a new product for councils generated additional revenue.

Expenses have been managed under the SOI budget over the financial year, primarily due to reduced utilisation of the NZDM standby facility and fewer Approved Issuer Levy (AIL) payments due to lower offshore investor holdings relative to forecast were positive. These savings were offset by higher legal and NZX costs associated with increases in both council lending and LGFA bond issuance.

Credit rating upgraded to AAA

A highlight over the past year was S&P Global Ratings upgrading our long-term credit ratings to 'AAA' (local currency) and 'AA+' (foreign currency) on 22 February 2021. This followed the upgrading of the New Zealand Government long term local currency credit rating to 'AAA'. Fitch Ratings have maintained our local currency credit rating at 'AA+' and our foreign currency credit rating at 'AA' with a positive outlook. Importantly, both rating agencies have LGFA at the same credit rating as the New Zealand Government.

Borrowing activity

LGFA issued a record \$3.27 billion of bonds over the financial year and bonds on issue now total \$13.68 billion (including \$1 billion of treasury stock) across ten maturities from 2022 to 2037. The amount issued during the year was significantly more than the average historical issuance amount of \$1.6 billion per financial year. The average term of our bond issuance during the year at 8.7 years was also longer than the prior year.

LGFA is the largest issuer of New Zealand dollar securities after the New Zealand Government and our bonds are amongst the largest and most liquid New Zealand dollar debt instruments available for investors. It is pleasing to note increased activity in the secondary market in our bonds.

The performance of LGFA bonds over the past year was positive with LGFA bond spreads to NZGB little changed across the yield curve except for a 15 basis points (bps) tightening in the 2033 maturity. LGFA bond spreads to swap did however tighten, reflecting the underlying positive credit market sentiment with spreads narrowing between 19 bps (2022 maturity) to 39 bps (2033 maturity). Outright yields rose between 30 bps (2022 maturity) and 67 bps (2027 maturity) over the year.

Lending to the sector

LGFA was established in December 2011 to provide long-dated borrowing, certainty of access to markets and to reduce the borrowing costs for the local government sector. The original 31 shareholders including the Crown, remain as shareholders. Over the past year, we added five new members with Napier City, Central Otago, Kawerau, South Waikato and Waitaki District Councils joining. Total membership is now 72 out of the 78 councils in New Zealand.

Long-dated lending to councils over the 2020-21 year was a record \$2.86 billion as councils refinanced their May 2021 loans and increased their borrowing to finance infrastructure projects. Our estimated market share of total council borrowing of 79% was slightly lower than the previous year but remained high on an historical basis. The average tenor of long-dated borrowing by councils of 6.9 years over the 12-month period was significantly longer than the prior year's 5.4 years.

Short-dated lending for terms less than 12 months continues to be supported by councils and as at 30 June 2021, LGFA had \$287 million of short-term loans outstanding to 25 councils.



The impact from COVID-19 and Three Waters Reform Programme on the sector and LGFA

The local government sector has faced a year of change and uncertainty having to deal with several climate related events, COVID-19 and two Central Government led initiatives relating to the Three Waters Reform Programme and Future for Local Government Review.

The sector has displayed great resilience to the impact from COVID-19. Most councils did not experience a significant reduction in revenue which meant their operational performance was not impacted as much as initially feared. Additional support for the local authority sector has been signalled by the Government through the \$761 million first tranche of the water reform funding and the \$2.6 billion package for 'shovel-ready' infrastructure projects. This enabled councils to plan for an increase in their capital expenditure programmes which in turn acted to boost economic activity within their local economies.

While LGFA has experienced a large increase in borrowing demand from councils over the past year, the debt capital markets have been favourable for borrowers. The lowering of the Official Cash Rate (OCR) by the Reserve Bank of New Zealand (RBNZ) to 0.25% incentivised investors to seek higher yielding fixed income investments such as LGFA bonds. The RBNZ also adopted several quantitative easing tools to provide additional monetary policy stimulus to the economy such as the inclusion of LGFA Bonds into the Large Scale Asset Programme (LSAP). This assisted LGFA in issuing a larger amount of bonds with a longer duration than normal.

LGFA is assisting on an as required basis, both Central Government and our council members as they work through the Three Waters Reform Programme. The Government's proposed Three Water Reform Programme will be the largest change to the local authority sector in 30 years. The Government have proposed that local authorities will be assisted through the transition process and that a support package will be provided to councils to ensure that no council will be left financially worse off following the transfer of their water assets.

LGFA is also assisting the local government sectorled initiative in developing a Ratepayer Financing Scheme that may provide some financial relief to ratepayers.

New products and initiatives

We continue to look to innovate with our products for councils. During the year we launched standby facility agreements for councils and by 30 June 2021 we have \$515 million of agreements in place with seven councils. This has in part led to an increase in the size of the LAP by \$568 million over the past year to a record \$1.82 billion as we support our written standbys with liquid assets.

We sought approval from shareholders to lend to council-controlled organisations (CCOs) last year and this has been more complex than expected due to the unique and more complex nature of CCOs compared to councils. However, we have made good progress and are confident that we will undertake our first loan to a CCO early in the new financial year.

Increasing focus on sustainability

Sustainability plays an important part within the local government sector and at LGFA.

Last year's annual report was our first report prepared to meet the requirements of the Global Reporting Initiative (GRI) Standards (core option) and we have carried this over into this annual report.

We have over the past year continued to increase our focus on sustainability with the appointment of a Head of Sustainability to the LGFA management team. This key position will assist the development of our sustainable lending programme for councils in the coming year and introduce several other sustainability initiatives across the wider organisation.

We are also delighted to have received CarbonZero certification from Toitu Envirocare during the year and as an organisation we are committed to reducing our carbon emissions.

Acknowledgments

LGFA's work cannot be implemented without the support of our staff, fellow directors, Shareholders Council, New Zealand Debt Management (NZDM) and Central Government and it's agencies, all of whose efforts should be acknowledged. We believe our future remains positive and look forward to working with all stakeholders in the year ahead.

Craig Stobo Chair

Whicho

Mark Butcher
Chief Executive





Performance highlights Ko ngā tino hua

Bonds issued over the financial year

\$3,270

Net operating profit

\$12.0

13.0% Increase over 2019-20 year Lending to councils over the financial year

\$2,858

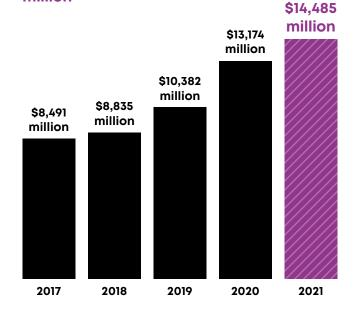
Total interest income

\$377.2

1.9%
Increase over 2019-20 year

Total assets at 30 June 2021

\$14,485



Liquidity at 30 June 2021

\$392 million

Cash

\$768 million Marketable securities

\$655 million Deposits

\$1,000 million

Treasury stock for repurchase

\$500 millionGovernment com

Government committed liquidity facility

Shareholder funds

at 30 June 2021

2017

2018

\$94.7

Fully paid shares

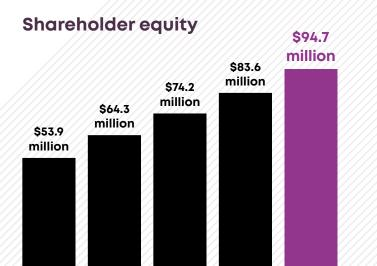
\$25.0

millio

Retained earnings

\$69.7

million



2019

2020

2021

Borrower notes

\$224

million

Borrower notes are subordinated debt instruments which LGFA may convert into redeemable shares under prescribed circumstances.

Performance against objectives

Ko ngāwhakatutukinga ki ngā whāinga

The statement of service performance details LGFA's performance against the objectives and targets set out in the LGFA Statement of Intent 2020-21 (SOI)

2020-21 performance objectives

The SOI sets out two primary performance objectives and seven additional objectives for the year ended 30 June 2021.

Primary objectives

LGFA will optimise the debt funding terms and conditions for Participating Borrowers. Among other things, this includes:

- · Providing interest cost savings relative to alternative sources of financing;
- Offering flexible short and long-term lending products that meet Participating Borrowers' borrowing requirements;
- · Delivering operational best practice and efficiency for its lending services;
- Ensuring certainty of access to debt markets, subject always to operating in accordance with sound business practice.

LGFA will ensure its asset book remains at a high standard by ensuring it understands each Participating Borrower's financial position, as well as general issues confronting the Local Government sector. Amongst other things, LGFA will:

- Proactively monitor and review each Participating Borrower's financial position, including its financial headroom under LGFA policies;
- Analyse finances at the Council group level where appropriate and report to shareholders;
- Endeavour to visit each Participating Borrower annually, including meeting with elected officials as required, or if requested; and
- Take a proactive role to enhance the financial strength and depth of the local government debt market and work with key central government and local government stakeholders on sector and individual council issues.

Additional objectives

LGFA has the following seven measurable and achievable additional objectives which complement the primary objective. Performance against these objectives is reported annually. LGFA will:

- Maintain LGFA's credit rating equal to the New Zealand Government sovereign rating where both entities are rated by the same Rating Agency.
- Provide at least 85% of aggregate long-term debt funding to the Local Government sector.

- Achieve the financial forecasts for net interest income and operating expenses, including provision for a shareholder dividend payment in accordance with approved dividend policy.
- · Meet or exceed the Performance Targets.
- Comply with the Health and Safety at Work Act 2015.
- Comply with the Shareholder Foundation Polices and the Board-approved Treasury Policy at all times.
- Assist the local government sector with their COVID-19 response.

Performance against primary objectives

This section sets out LGFA's performance for the year ended 30 June 2021 against the two primary objectives set out in the 2020-21 SOI.

LGFA will optimise the debt funding terms and conditions for Participating Borrowers. Among other things, this includes:

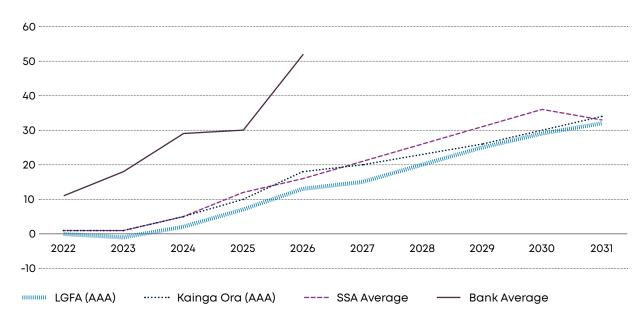
Providing interest cost savings relative to alternative sources of financing;

LGFA continues to borrow at very competitive spreads compared to the AAA rated Supranational, Sovereign and Agency (SSA) issuers (who borrow in the New Zealand debt capital markets), the domestic banks and our closest peer issuer Kainga Ora.

LGFA lending base margin was 20 bps for all borrowing terms for the 2020-21 year, which covers our operating costs and also provides for capital to grow in line with increases in our balance sheet. There is an additional credit margin added to the base margin depending upon whether a council has a credit rating or is a guarantor or non-guarantor of LGFA.

The following chart shows a comparison of LGFA borrowing spreads to swap compared with bank, Kainga Ora and SSA issuers in the New Zealand domestic market.

Bank, SSA, Kainga Ora and LGFA NZD Curves – Spread to Swap (bps)



Offering flexible short and long-term lending products that meet Participating Borrowers' borrowing requirements:

Both short and long-term borrowing have been well supported by member councils:

- As at 30 June 2021 there were \$287 million of short-term loans outstanding to 25 councils, with loan terms ranging between one month and 12 months.
- Over the year ended 30 June 2021, 57 councils borrowed \$2,858 million in 421 new long-term loans, across 62 maturity dates ranging between 2021 and 2037.

In July 2020, LGFA issued a new April 2037 bond providing councils with the opportunity to extend their long-term borrowing. The weighted average borrowing term by councils over the year ended 30 June 2021 (excluding short-dated borrowing) was 6.9 years.

In December 2020, LGFA launched Standby Facility Agreements as a new product that will help reduce overall financing costs for councils. As at 30 June 2021, seven councils had entered into standby agreements with LGFA totalling \$515 million.

Delivering operational best practice and efficiency for its lending services;

Over the 12 months, LGFA operations successfully settled, without error, 1,407 new trades and 11,368 cash flows in excess of \$24 billion.

In the latest stakeholder survey result in August 2020, respondents recorded a 94% satisfaction result to the question "How satisfied are you with the LGFA settlement process?"

Ensuring certainty of access to debt markets, subject always to operating in accordance with sound business practice.

For LGFA to provide certainty of access to markets for our council borrowers we need to have a vibrant primary and secondary market in LGFA bonds. The primary market is the new issuance market and we measure strength with participation by investors at our tenders through bid-coverage ratios and successful issuance yield ranges. The secondary market is the trading of LGFA bonds following issuance and a healthy market implies high turnover.

Over the twelve months, LGFA issued a record \$3,270 million in bonds, through nine tenders and two syndications. There were twelve bill tenders over the year, with \$610 million of bills on issue at 30 June 2021. LGFA uses proceeds from LGFA bills and LGFA bond issuances to fund lending to councils and invests the balance in our liquid asset portfolio.

LGFA maintains an Australian Medium-Term Notes Programme which, to date, has not been used but which provides LGFA with additional flexibility if there is a market disrupting event in the future.

LGFA will ensure its asset book remains at a high standard by ensuring it understands each Participating Borrower's financial position, as well as general issues confronting the Local Government sector. Amongst other things, LGFA will:

Proactively monitor and review each Participating Borrower's financial position, including its financial headroom under LGFA policies;

LGFA reviews all councils' financial statements on an annual basis and the agendas and management reports on an ongoing basis for all councils on the LGFA borrower watch-list.

Participating Borrowers are required to complete annual compliance certificates by the end of November each year. We have received compliance certificates from all Participating Borrowers and all remained compliant as at 30 June 2020.

Analyse finances at the Council group level where appropriate and report to shareholders;

No council has yet to request to LGFA that they be measured on a group basis.

Endeavour to visit each Participating Borrower annually, including meeting with elected officials as required, or if requested; and

Following the lifting of COVID-19 travel restrictions, LGFA commenced council visits in the later months of 2020. Notwithstanding the later start to visits, LGFA met with all council members over the 12 months.

Take a proactive role to enhance the financial strength and depth of the local government debt market and work with key central government and local government stakeholders on sector and individual council issues.

Over the year, LGFA management met with representatives from Reserve Bank of New Zealand, Department of Internal Affairs, Office of the Auditor General, Taituarā, the New Zealand Debt Management section of the Treasury (NZDM) and members of the Three Waters Reform Group. We held investor conference calls for investors and banks relating to bond issuance and provided updates on the impact on the local government sector from COVID-19 and the proposed water industry reforms.

LGFA continue to assist the sector and the advisers in finding ways for LGFA to play a supporting role in providing solutions to off balance sheet financing for councils and are currently providing technical input into the Cameron Partners proposed Ratepayer Financing Scheme.



Additional objectives

LGFA has the following seven measurable and achievable additional objectives which complement the primary objective. Performance against these objectives is reported annually. LGFA will:

Maintain LGFA's credit rating equal to the New Zealand Government sovereign rating where both entities are rated by the same Rating Agency.

LGFA has an annual review process for our credit ratings from S&P Global Ratings and Fitch Ratings and meets with both agencies at least annually. Formal review meetings were last held in November 2020 with S&P Global Ratings and in October 2020 with Fitch.

- S&P Global Ratings. On 22 February 2021, S&P Global Ratings raised their long-term ratings on LGFA to 'AA+' foreign-currency and 'AAA' local-currency and affirmed the short-term ratings at 'A-1+'. Both ratings are on stable outlook and the same as the New Zealand Government.
- Fitch Ratings (Fitch). On 4 November 2020, Fitch reaffirmed our long-term local currency credit rating as 'AA+' and classified LGFA as a government related entity (GRE) under its GRE rating criteria. Fitch equalises our ratings with those of the New Zealand Government. Our foreign currency credit rating of 'AA' remains on positive outlook.

Provide at least 85% of aggregate long-term debt funding to the Local Government sector.

LGFA's estimated market share of 79% for the rolling twelve-month period to 30 June 2021 and our market share is strong compared to our global peers.

Over the 12 months, five new councils became members of LGFA, lifting total participating members to 72. Napier City Council, South Waikato, Waitaki and Central Otago District Councils joined as guarantors and Kawerau District Council joined as a non-guarantor.

Achieve the financial forecasts for net interest income and operating expenses, including provision for a shareholder dividend payment in accordance with approved dividend policy.

Net interest income (NII) for the year was \$19.537 million, which was \$0.708 million over budget, while expenses of \$7.714 million were \$0.255 million below budget. Net operating profit of \$12.007 million was \$1,146 million above budget.

Included in the NII is the unrealised mark-tomarket movement in fixed rate swaps that are not designated effective for hedge accounting

purposes. These swaps reduce exposure to fixed rate loans made outside of the normal tender process and to reduce mismatches between borrowing and on-lending terms in our balance sheet. Over the year, there was an unrealised gain on these swaps of \$1.12 million.

Operating expenses for the year were \$7.714 million which is \$0.255 million below budget.

- Issuance and on-lending costs at \$2.621 million were \$0.090 million below budget. Higher issuance and lending volumes than forecast resulted in higher costs for NZX, legal and registry, offset by lower costs for the NZDM facility fee.
- Other operating costs at \$4.038 million were \$0.013 million below budget. Lower travel / accommodation and information technology costs were key drivers for the overall positive variance, offset by higher legal costs than forecast and personnel costs, primarily due the recruitment of new positions which were not included in budget.
- Approved Issuer Levy (AIL) payments of \$1.055 million were \$0.152 million below budget. We pay AIL on behalf of offshore investors at the time of semi-annual coupon payment and offshore investor holdings are just below our SOI forecasts.

Comply with the Health and Safety at Work Act

LGFA has a Health and Safety Staff Committee and reporting on health and safety issues are made to the LGFA board on a regular basis by the Risk and Compliance Manager. There were no health and safety incidents during the year.

Comply with the Shareholder Foundation Polices and the Board-approved Treasury Policy at all times.

There were no compliance breaches during the year.

Assist the local government sector with their COVID-19 response.

On 30 June 2020, in response to COVID-19, shareholders approved a change to LGFA's Foundation Policy covenants to provide short term relief to councils from any temporary reduction in revenue and to allow councils to coinvest alongside central Government in infrastructure projects. For the financial year ending 30 June 2021, the net debt/total revenue covenant for borrowers with an external credit rating of at least 'A+' has been increased from 250% to 300%.

In addition to this direct response:

- LGFA continues to provide input into the Ratepayer Financing Scheme project that, if successful, could offer temporary financial relief to ratepayers via rates postponement.
- The new Standby Facility Agreement product will provide greater certainty of access to emergency funding for councils at a lower cost than going to the traditional bank provider.
- LGFA has extended the longest dated borrowing maturity for councils from 2033 to 2037 to enable councils to be better match assets with liabilities and to benefit from record lows in interest rates and borrowings spreads.

Performance Targets

Performance measure	Result for the 12 month period to 30 June 2021	Outcome
LGFA net interest income for the period to June 2021 will be greater than \$18.8 million	\$19.537 million	/
Annual issuance and operating expenses (excluding AIL) will be less than \$6.8 million	\$6.659 million	4
Total nominal lending (short and long term) to participating councils to be at least \$11.66 billion	\$12.039 billion	1
Conduct an annual survey of councils and achieve 85% satisfaction score as to the value added by LGFA to council borrowing activities	August 2020 survey outcome of 98.8%	4
Meet all lending requests from PLAs	100%	4
Achieve 85% market share of all council borrowing in New Zealand	79%	×
Review each PLA financial position, its headroom under LGFA policies and arrange to meet each PLA at least annually	All councils visited	4
No breaches of Treasury Policy, any regulatory or legislative requirements including H&S	No breaches	1
Successfully refinance existing loans to councils and LGFA bond maturities as they fall due	100%	✓
Maintain a credit rating equal to the New Zealand Government rating where both entities are rated by the same credit rating entity	'AA+/AAA'	4

About us Mō mātou

Establishment


The New Zealand Local Government Funding Agency Ltd (LGFA) specialises in financing the New Zealand local government sector, the primary purpose being to provide more efficient financing costs and diversified financing sources for New Zealand local authorities. LGFA was established to raise debt on behalf of local authorities on terms that are more favourable to them than if they raised the debt directly.

Incorporated on 1 December 2011 under the Companies Act 1993

Enabled by Local Government Borrowing Act 2011

Council-controlled organisation under the Local Government Act 2002

Ownership





20%

New Zealand Government

30 Councils

Share ownership is restricted to New Zealand Government or councils.

Governance overview

New Zealand Government

30 Councils

31 Shareholders

20% 80%

New Zealand Government shareholding will reduce to 11.1% if a future call is made on the uncalled capital of the 30 council shareholders.

shareholding

shareholding

Shareholders' Council

Page 53

The LGFA Shareholders' Council comprises five to ten appointees from the Council Shareholders and the New Zealand Government. The role of the Shareholders' Council is to:

Review and report performance of LGFA and the Board; Recommend to Shareholders as to the appointment, removal, replacement and remuneration of directors;

Recommend to Shareholders as to any changes to policies, or the Statement of Intent (SOI), requiring their approval; Update Shareholders on LGFA matters and to coordinate Shareholders on governance decisions.

LGFA Board

Page 46

The LGFA Board is responsible for the strategic direction and control of LGFA's activities. The Board guides and monitors the business and affairs of LGFA. in accordance with the:

- Local Government Act 2002:
- Local Government Borrowing Act 2011;
- Companies Act 1993;
- LGFA's Constitution;
- LGFA Shareholder Agreement;
- LGFA Annual Statement of Intent.

The Board comprises five independent directors and one non-independent director.



Bonds listed on NZX Debt Market

Issue of securities to the public under the Financial Markets Conduct Act and regulated by Financial Markets Authority

Supervised by independent trustee

Guarantee structure

All shareholder councils are augrantors as well as councils with total borrowings over \$20

LGFA's securities obligations are guaranteed by council guarantors.

million.

A council's obligations under the guarantee is secured against rates revenue

Credit rating at 30 June 2021

S&P Global Ratings

Domestic Currency

Stable outlook

Foreign Currency AA+ Stable outlook

Fitch Ratings

Domestic Currency

Stable outlook

Foreign Currency AA **Positive outlook**

Our brand

The 2021 LGFA Annual Report, our milestone 10th annual report since incorporation in 2011, celebrates 10 years of operations and outlines our forward commitment to providing councils with sustainable lending opportunities, having established ourselves as New Zealand's largest financier of council infrastructure. So, as we enter our second decade of operations, LGFA has updated our brand to reflect this commitment.

The fern leaf

The fern leaf, an iconic symbol for New Zealand, has been integral to the LGFA logo since we incorporated in 2011.

Amongst other things, the fern leaf symbolises New Zealand's clean green image as recognised globally and, by such, retaining the fern leaf in our logo not only links to our company's history, but reinforces our strategic commitment to offer future sustainable borrowing and investment opportunities.

The infrastructure cog

LGFA is New Zealand's major financier for local government investment in infrastructure renewal.

The symbol of a cog is widely used to represent infrastructure and incorporating this into our logo reflects the significant role LGFA plays in financing New Zealand's infrastructure.

Sustainable borrowing for infrastructure development

Our new logo brings together the fern and cog, symbolising LGFA's commitment to financing sustainable infrastructure development and for providing investors access to sustainable investment.

2011 2014 2021









We are customer focused

Our customers are our council borrowers, investors, and all other organisations that we deal with. We listen to them and act in their best interests to deliver results that make a positive difference





We act with integrity

We are honest, transparent and are committed to doing what is best for our customers and our company

Our purpose

Benefiting local communities through delivering efficient financing for local government.



We strive for excellence

We strive to excel by delivering financial products and services that are highly valued at least cost while seeking continuous improvement in everything we do.



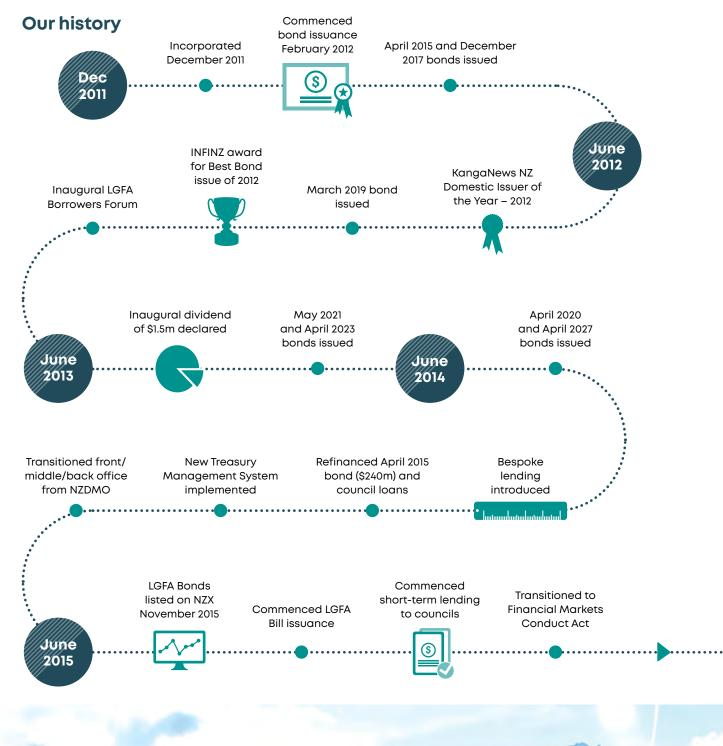
We provide leadership

We are here for our stakeholders in being strategically minded, providing resilience and executing our strategy. We embrace a high-performance culture and can be relied upon to deliver results.

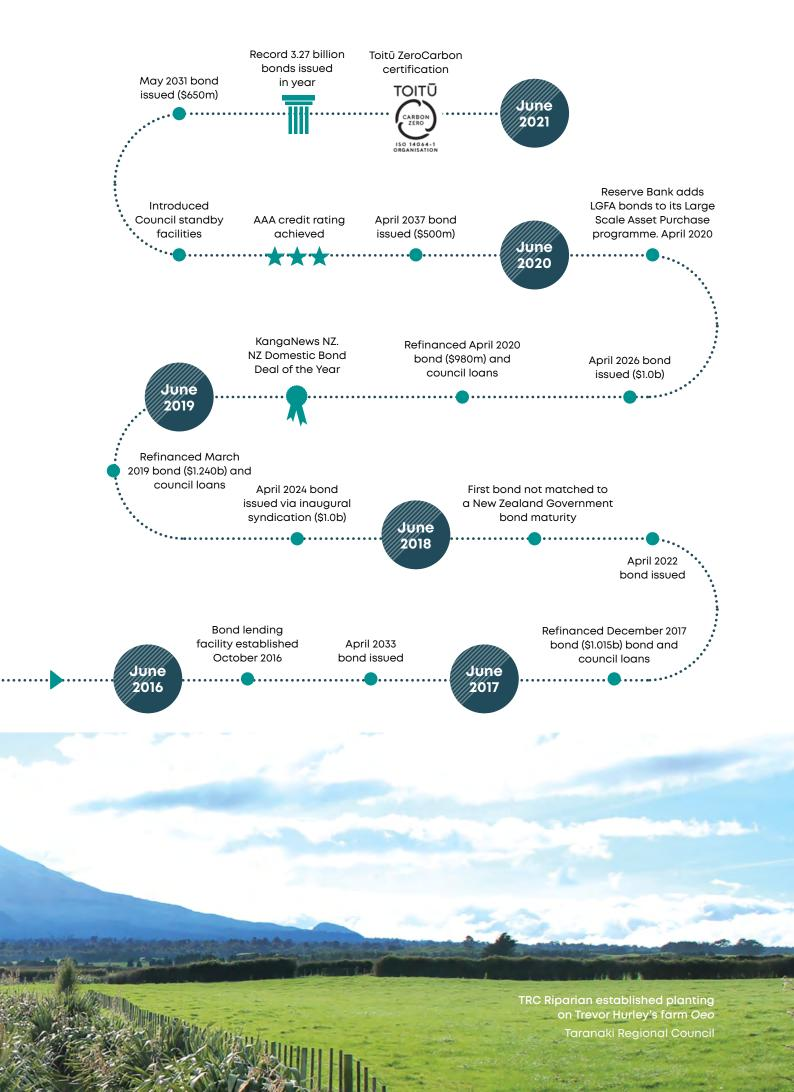


We are innovative

To meet our ever-changing customer requirements, we will encourage innovation and provide a diverse range of financial products and services.





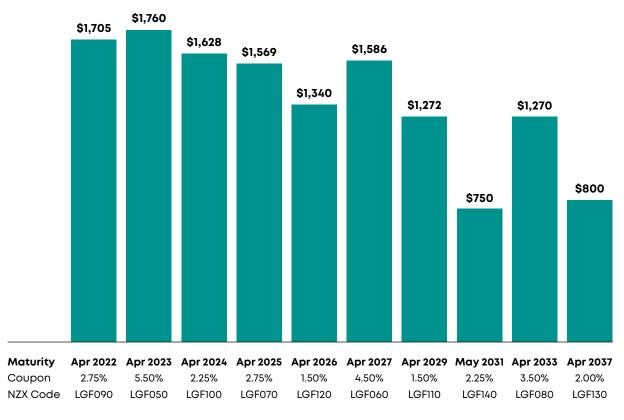


LGFA bonds on issue Ko ngā pūtea taurewa pūmau kua tukuna e te LGFA

LGFA NZX-listed bonds on issue (NZ\$ million, face value)

As 30 June 2021: NZ\$13,680 million

Includes NZ\$1,000 million treasury stock (refer note 16, page 73)

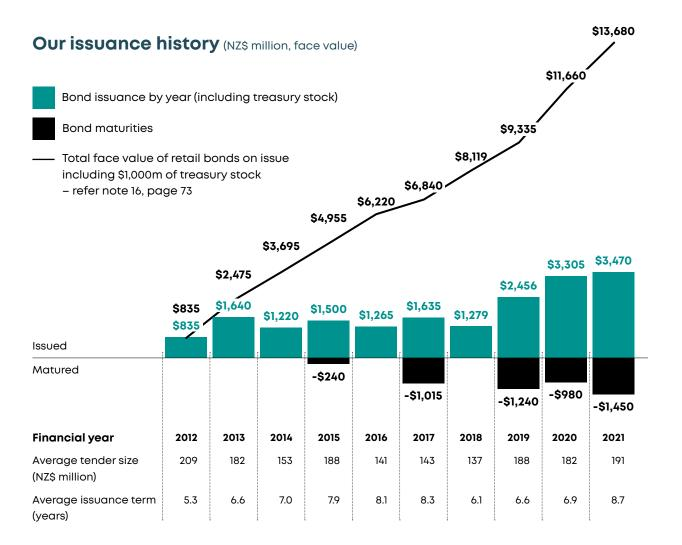


In addition to the retail bonds listed on the NZX, LGFA have \$130 million of wholesale floating rate notes on issue.

How we issue bonds

LGFA typically issues a new bond maturity via an initial syndication and then through ongoing regular scheduled tenders.

- Preferred bond tender sizes are between NZ\$150 million to NZ\$200 million with at least three maturities offered at each tender.
- LGFA bonds match NZ Government Bonds where possible for maturity and coupon.
- Approved Issuer Levy is paid on behalf of offshore holders.
- Target issuance of NZ\$1 billion plus per series over time with a soft cap of \$1.75 billion per series to support market liquidity.
- All bonds have been issued in New Zealand dollar (NZD) to date, but have capability to issue non-NZD bonds if required.
- All LGFA retail bonds are listed on the NZX.



New bond maturities issued in the year to June 2021

May 2031 May 2037 2.25% 2.00%

LGFA is New Zealand's largest...

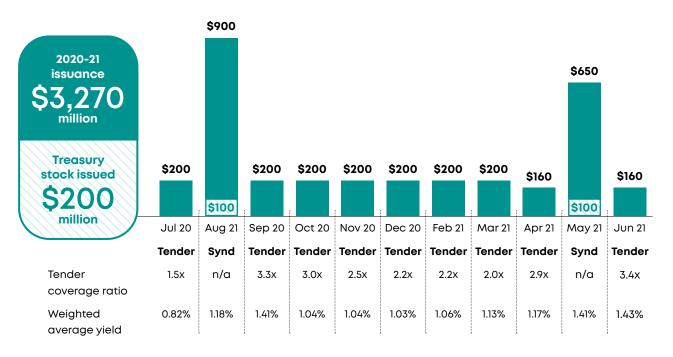
domestic issuer of NZD issuer of debt domestic bonds (excluding listed on the New Zealand Government) NZDX

2020-21 issuance by maturity (NZ\$ million, face value)

LGFA bond issuance by bond maturity over the 12-month period to 30 June 2021

Tenders	Apr 22	Apr 23	Apr 24	Apr 25	Apr 26	Apr 27	Apr 29	May 31	Apr 33	Apr 37	Total
8 Jul 20	50	_	50	_	50	-	50	_	_	-	200
9 Sep 20	_	-	50	-	-	50	50	-	50	-	200
7 Oct 20	-	50	_	-	50	-	50	-	50	-	200
12 Nov 20	-	_	-	60	-	50	60	-	-	40	210
16 Dec 20	-	60	-	-	50	-	50	-	_	30	190
3 Feb 21	_	_	60	-	-	60	40	-	_	40	200
10 Mar 21	-	_	40	-	50	-	60	-	_	50	200
15 Apr 21	-	_	40	-	40	-	40	-	-	40	160
9 Jun 21	-	-	40	-	-	-	80	-	40	-	160
2020/21 tender issuance	50	110	280	60	240	160	480	-	140	200	1,720
2020/21 syndication	400	-	-	-	-	-	-	650	-	500	1,550
Total 2020/21 issuance	450	110	280	60	240	160	480	650	140	700	3,270
Prior issuance	1,155	1,550	1,248	1,409	1,000	1,326	692	-	1,030	-	9,410
Total bonds excluding Treasury Stock	1,605	1,660	1,528	1,469	1,240	1,486	1,172	650	1,170	700	12,680
Treasury stock	100	100	100	100	100	100	100	100	100	100	1,000
Total bonds on issue	1,705	1,760	1,628	1,569	1,340	1,586	1,272	750	1,270	800	13,680

2020-21 issuance by month (NZ\$ million, face value)



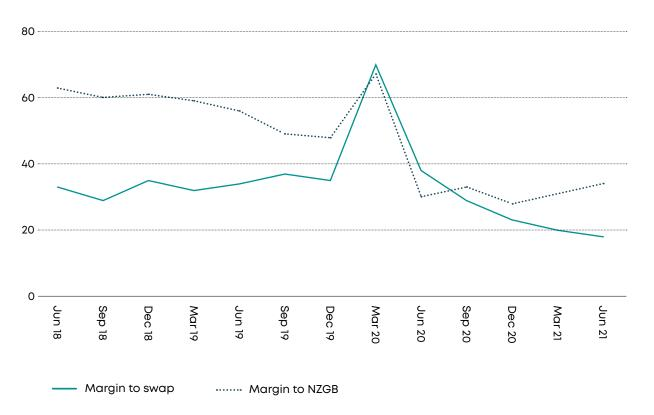
LGFA bond margins (basis points)

LGFA bond margins against swap and New Zealand Government Bonds (NZGB)

Margin to swap	Apr 22	Apr 23	Apr 24	Apr 25	Apr 26	Apr 27	Apr 29	May 31	Apr 33	Apr 37
30 June 2020	18	25	32	40	45	48	57	n/a	69	n/a
30 June 2021	0	(1)	2	7	13	15	25	33	39	51
Annual change	(18)	(26)	(30)	(33)	(32)	(33)	(32)	n/a	(30)	n/a

Margin to NZGB	Apr 22	Apr 23	Apr 24	Apr 25	Apr 26	Apr 27	Apr 29	May 31	Apr 33	Apr 37
30 June 2020	13	18	22	31	34	36	44	n/a	58	n/a
30 June 2021	9	22	26	31	36	40	43	44	43	44
Annual change	(4)	4	4	0	2	4	(1)	n/a	(15)	n/a

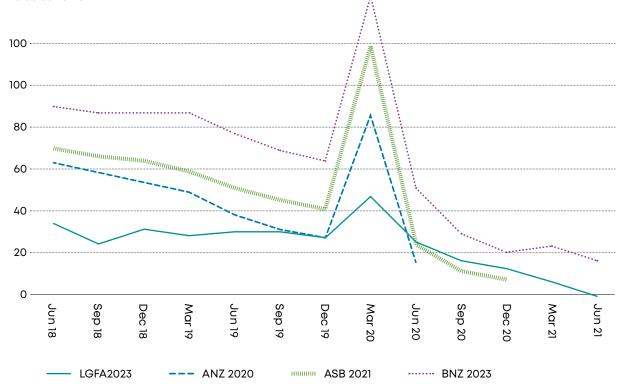
LGFA bond margins to swap over NZGB over the 36 months to 30 June 2021 (basis points)



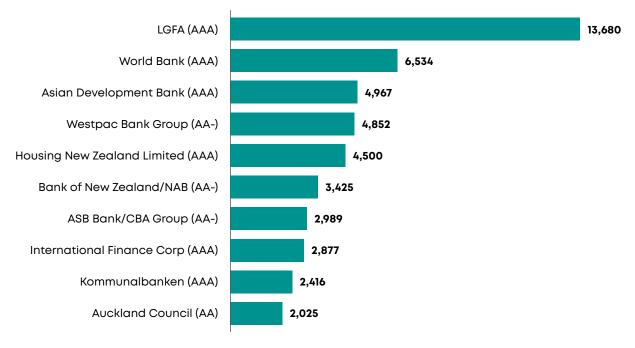
Average of all LGFA bonds outstanding: Secondary market levels as at end of each month taken from end of month closing rate sheets published by NZ banks.

Secondary market credit spread to swap for LGFA and bank bonds (basis points)

Secondary market credit spread for LGFA against New Zealand bank bonds over the 36 months to 30 June 2021.



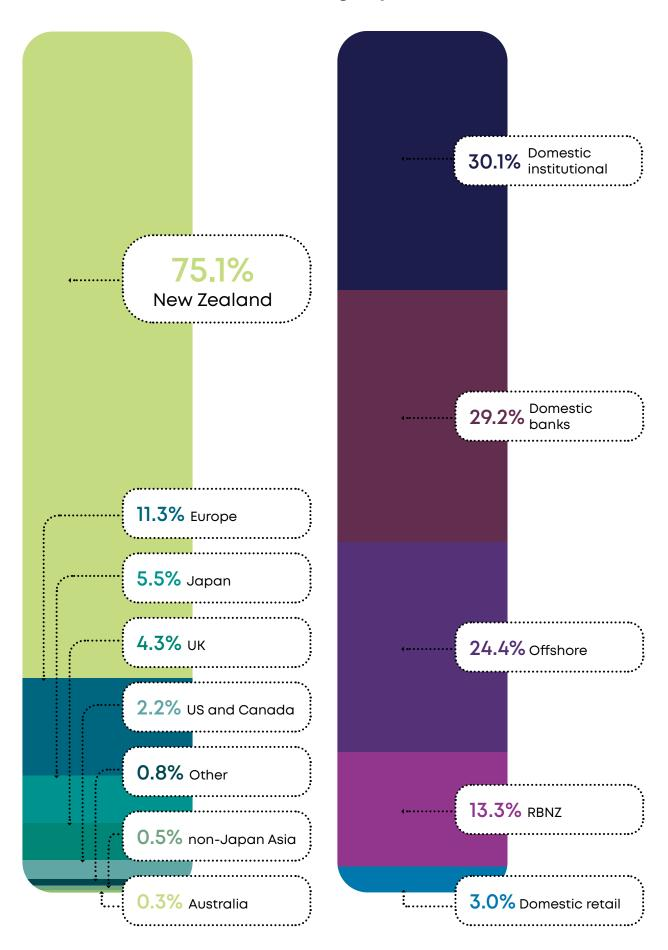
Top 10 issuers of NZD bonds on issue NZD \$billion as at 30 June 2021



LGFA estimation based on aggregation of Bloomberg data

LGFA bond holders by country of residence as at 31 March 2021

LGFA bond holders by investor group as at 30 June 2021



Member councils

Ko ngā kaunihera e noho mema ana

LGFA operates with the primary objective of optimising the debt funding terms and conditions for its member councils.

Among other things this includes:

- Providing savings in annual interest costs
- Offering short and long-term borrowings with flexible lending terms
- Enhancing the certainty of debt markets
- Being the funder of choice for New Zealand local government.

To become a member council of LGFA, a council is required to complete a formal application. Following an application for membership, LGFA management completes a review of the council's financial position and its ability to comply with LGFA's financial covenants, which is considered by the LGFA Board who approve all council memberships. All member councils are required to complete a compliance certificate each year which certifies that the council has complied with LGFA's financial covenants. In addition, LGFA monitor all member councils' annual reports, annual plans and long term plans on an ongoing basis to ensure that the financial forecasts are consistent with the LGFA financial covenants.

As at 30 June 2021

member councils are shareholders

72 member councils were eligble to borrow from LGFA

member councils were guarantors of LGFA

Total member council borrowings at 30 June 2021

(NZ\$ million)

Member type	Number of councils	Amount borrowed	% of total borrowings
Guarantors	61	12,014	99.6%
Non guarantors	6	53	0.4%
Total	67	12,067	100%

LGFA's estimated

market share of local government debt

Member	Amount borrowed	% of total borrowings	
Auckland Council	3,304	27.4%	
Christchurch City Council	1,966	16.3%	1
Wellington City Council	793	6.6%	1
Tauranga City Council	517	4.3%	1
Hamilton City Council	481	4.0%	1
Greater Wellington Regional Council	451	3.7%	1
Kapiti Coast District Council	230	1.9%	7
Rotorua District Council	228	1.9%	
Hastings District Council	205	1.7%	
Hutt City Council	201	1.7%	
Other councils	3,691	30.6%	

Loans to **Auckland** Council are limited to a maximum of

of total loans

12,067

100%

Over the 12 months to 30 June 2021

member councils

\$2,858 241

million total borrowed

individual term loans

average borrowing years

At 30 June 2021

million of short term loans

member councils with outstanding loans

Member councils are required to comply with LGFA financial covenants at all times

LGFA member councils by year of joining 2011-2012 (18) 2016-2017 (3) 2012-2013 (21) 2017-2018 (3) 2013-2014 (3) 2018-2019 (8) 2014-2015 (3) 2019-2020 (3) 2015-2016 (5) 2020-2021 (5) **New Zealand's** 78 councils are approved **borrowers** as at 30 June 2021 New member councils LGFA welcomes the following five councils who joined as eligible borrowers in the year ended 30 June 2021 Waitaki South Waikato District Council

Member councils by year of joining

North Island

2011-12	Auckland Council	Shareholder
2011-12	Bay of Plenty Regional Council	Shareholder
2011-12	Greater Wellington Regional Council	Shareholder
2011-12	Hamilton City Council	Shareholder
2011-12	Hastings District Council	Shareholder
2011-12	Masterton District Council	Shareholder
2011-12	New Plymouth District Council	Shareholder
2011-12	Otorohanga District Council	Shareholder
2011-12	South Taranaki District Council	Shareholder
2011-12	Taupo District Council	Shareholder
2011-12	Tauranga City Council	Shareholder
2011-12	Waipa District Council	Shareholder
2011-12	Wellington City Council	Shareholder
2011-12	Western Bay of Plenty District Council	Shareholder
2011-12	Whangarei District Council	Shareholder
2012-13	Far North District Council	Borrower and Guarantor
2012-13	Gisborne District Council	Shareholder
2012-13	Hauraki District Council	Shareholder
2012-13	Horowhenua District Council	Shareholder
2012-13	Hutt City Council	Shareholder
2012-13	Kapiti Coast District Council	Shareholder
2012-13	Manawatu District Council	Shareholder
2012-13	Matamata-Piako District Council	Borrower and Guarantor
2012-13	Palmerston North City Council	Shareholder
2012-13	Rotorua District Council	Borrower and Guarantor
2012-13	Thames-Coromandel District Council	Shareholder
2012-13	Waikato District Council	Borrower and Guarantor
2012-13	Whakatane District Council	Shareholder
2012-13	Whanganui District Council	Shareholder
2013-14	Horizons District Council	Borrower and Guarantor
2013-14	Upper Hutt City Council	Borrower and Guarantor
2014-15	Opotiki District Council	Borrower
2014-15	Porirua City Council	Borrower and Guarantor
2014-15	Tararua District Council	Borrower and Guarantor
2015-16	Kaipara District Council	Borrower and Guarantor
2015-16	South Wairarapa District Council	Borrower and Guarantor
2016-17	Central Hawkes Bay District Council	Borrower and Guarantor
2016-17	Northland Regional Council	Borrower and Guarantor
2016-17	Waitomo District Council	Borrower and Guarantor
2017-18	Rangitikei District Council	Borrower
2017-18	Stratford District Council	Borrower and Guarantor
2018-19	Hawkes Bay Regional Council	Borrower and Guarantor
2018-19	Ruapehu District Council	Borrower and Guarantor
2018-19	Waikato Regional Council	Borrower and Guarantor
2018-19	Wairoa District Council	Borrower
2019-20	Taranaki Regional Council	Borrower and Guarantor
2019-20	Carterton District Council	Borrower
2020-21	Kawerau District Council	Borrower and Cuaranter
2020-21	Napier City Council	Borrower and Guarantor
2020-21	South Waikato District Council	Borrower and Guarantor

South Island

	الماسية المساوية	
2011-12	Christchurch City Council	Shareholder
2011-12	Selwyn District Council	Shareholder
2011-12	Tasman District Council	Shareholder
2012-13	Ashburton District Council	Borrower and Guarantor
2012-13	Grey District Council	Borrower and Guarantor
2012-13	Marlborough District Council	Shareholder
2012-13	Nelson City Council	Borrower and Guarantor
2012-13	Queenstown Lakes District Council	Borrower and Guarantor
2012-13	Timaru District Council	Borrower and Guarantor
2012-13	Waimakariri District Council	Shareholder
2013-14	Hurunui District Council	Borrower and Guarantor
2015-16	Buller District Council	Borrower
2015-16	Canterbury Regional Council	Borrower and Guarantor
2015-16	Gore District Council	Borrower and Guarantor
2017-18	Westland District Council	Borrower and Guarantor
2018-19	Clutha District Council	Borrower and Guarantor
2018-19	Invercargill City Council	Borrower and Guarantor
2018-19	Mackenzie District Council	Borrower
2018-19	West Coast Regional Council	Borrower
2019-20	Kaikoura District Council	Borrower
2020-21	Central Otago District Council	Borrower and Guarantor
2020-21	Waitaki District Council	Borrower and Guarantor

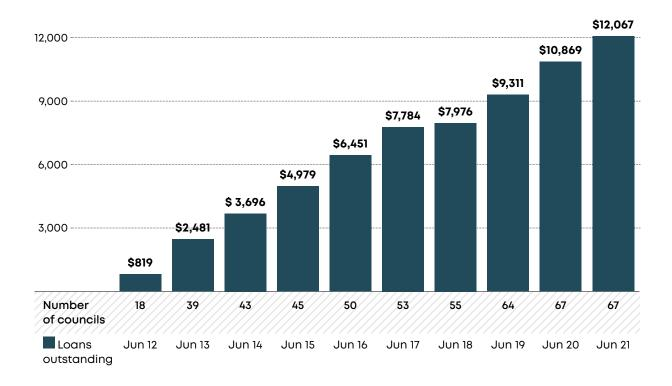
loans to councils with

external rating or better

LGFA assign internal credit ratings for all councils, including all councils without external credit ratings.

Nominal loans to councils outstanding (NZ\$ million)

15,000 -----



Councils' borrowing (NZ\$ million) financial year





Sustainability at LGFA Te toitūtanga kei te LGFA

LGFA was established with the primary objective of optimising the debt funding terms and conditions for our member councils. To achieve this objective, it is important that we conduct our affairs in accordance with sound business practice, while having regard to the interests of the community and by exhibiting a sense of social and environmental responsibility, as well as being a good employer.

The Global Reporting Initiative (GRI) sustainability reporting standards are the most widely adopted global standards for sustainability reporting and this year's annual report has been prepared to meet the requirements of the Global Reporting Initiative (GRI) Standards (core option).

LGFA's materiality sustainability topics remain unchanged from 2020. These materiality topics were determined with the assistance of Proxima, an independent sustainability consultancy, who worked with staff and directors in 2019 to undertake an analysis of material sustainability issues relevant to our business and key stakeholders. Material topics are those issues that reflect our significant economic, environmental, and social impacts or that substantively influence the assessments and decisions of our stakeholders.

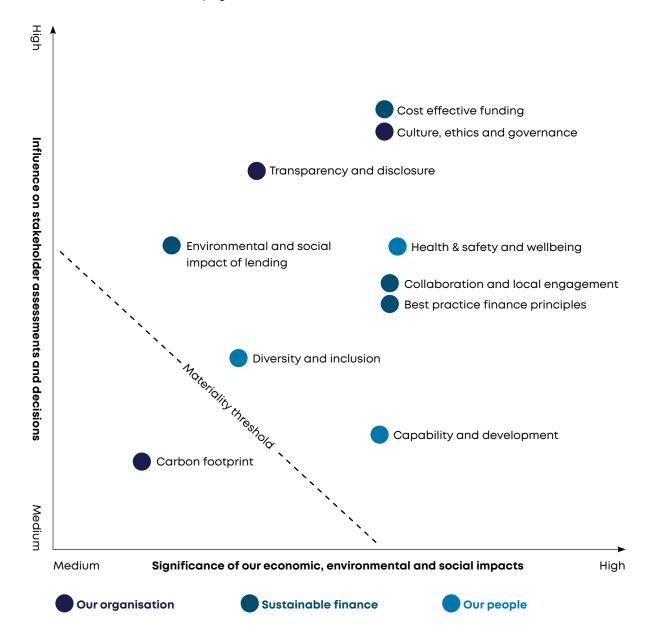
LGFA's ten material topics are grouped under three overarching principles.

Our organisation	Sustainable finance	Our people
Culture, ethics and governance	Cost effective funding	Health & safety and wellbeing
Transparency and disclosure	Environmental and social impact of lending	Diversity and inclusion
Carbon footprint	Collaboration and local engagement	Capability and development
	Best practice finance principles	

LGFA's materiality matrix

LGFA's materiality matrix depicts the outcome of our materiality analysis and is prioritised by stakeholder importance and the estimated impact on our business or on society. The prioritisation of these material topics will assist us to review our management approach and assess where we can improve over time.

Our approach and performance on each material topic can be found in this Annual Report and are referenced in the GRI Index on page 88.



LGFA's material topics

Cost effective funding

- · Delivery of lower cost funding
- · Access to longer term funding
- Ongoing contribution to NZ Capital Markets
- NZX listing

LGFA was established with the primary purpose of providing more efficient funding costs and diversified funding sources for New Zealand local authorities; a core objective being to raise debt on behalf of local authorities on terms that are more favourable to them than if they raised the debt directly.

LGFA reports on its cost of borrowing relative to other issuers on a quarterly basis to shareholders and in its annual and half year reports. LGFA surveys member councils on its performance annually in relation to business delivery and satisfaction with pricing. A key indicator of satisfaction with service and pricing to councils is LGFA's estimated overall market share for council lending which was estimated to be 79% for the rolling twelve-month period to June 2021.

Culture, ethics and governance

High ethical standards required and codified through:

- NZX Corporate Governance Code
- Code of Ethics
- Code of Conduct
- **Board Charter**
- Audit and Risk Committee Charter

The LGFA Board is committed to ensuring that the conduct of both directors and staff at all times meets the high standards required to reflect the company's values and to protect its reputation. The required standards are defined in LGFA's Code of Ethics and is reflected throughout the following key governance documents: The LGFA Constitution; Shareholders' Agreement; Board Charter; Audit and Risk Committee Charter; Internal Audit Charter; and the Diversity Policy.

The LGFA Board is committed to ensuring LGFA demonstrates ongoing commitment to strong and sound corporate governance. The Corporate Governance section in this report provides detailed information on LGFA's governance structure and principles, including setting out LGFA's compliance with the eight core principles underpinning the NZX Corporate Governance Code.

Transparency and disclosure

Transparency and disclosure are essential for shareholder, rating agencies and investor confidence and codified through:

- Shareholders' agreement
- NZX listing rules
- Financial accounting standards
- Regulatory compliance

Transparency in how we operate is core to achieving our shareholders' objectives as well as for our wider stakeholders including investors, banks and other financial intermediaries and the credit rating agencies. As such, transparency in how we operate is reflected in operating requirements outlined in our foundation documents, including the LGFA Constitution, Shareholders' Agreement and Board Charter, as well as Company policies on Continuous Disclosure, Financial Products Trading, and Protected Disclosures and Whistle Blowing.

LGFA demonstrates transparency through its annual Statement of Intent (SOI) and quarterly reporting to shareholders on its performance against the objectives set out in the SOI. In addition to financial performance, our annual report details LGFA's non-financial performance against the principles outlined in NZX Corporate Governance Code, as well as compliance in meeting the requirements of the Global Reporting Initiatives (core standards).

Environmental and social impact of lending

Development of green, social and sustainable financing option for councils

Lower cost financing promotes greater ability for councils to fund green/social/ sustainable impact projects

LGFA recognises and supports the shift to an economy that supports sustainable, social, environmental and economic wellbeing and is actively progressing facilities to provide member councils with green, social and sustainability financing for projects that promote environmental and social wellbeing in New Zealand, as well as progress the United Nations Sustainable Development Goals.

The Green, Social and Sustainability lending section in this report provides more information on LGFA's sustainable lending developments.

Health & safety and wellbeing

- Compliance with Health and Safety at Work
- Health and safety committee and regular reporting to Board
- Flexible workplace

LGFA is committed to providing a safe and healthy working environment for all employees and a flexible workplace environment that promotes increasing employee engagement, productivity and enhancing recruitment and retention.

LGFA has established a Health and Safety Committee which regularly meets to review LGFA health and safety issues and reports to each Board meeting. LGFA maintains policies on health and safety, flexible working, diversity and employment which encapsulate the company's commitment to health, safety and wellbeing.

LGFA provides staff with access to professional support for general counselling services, individual case management and on-going monitoring of an employee's progress to ensure the assistance and treatment in meeting their needs

Collaboration and local engagement

- · Industry sponsor Kanganews and Taituarā
- Infrastructure funding development liaison with Crown and industry
- Regular engagement with council employees and elected officials

A core objective for LGFA is for the company to take a proactive role in enhancing the financial strength and depth of local government debt market by working with key central government and local government stakeholders on sector and individual council issues.

Contributing to capital markets development to enhance local government sector debt is a key role for LGFA and we regularly meet with key industry stakeholders, including the Reserve Bank of New Zealand, Department of Internal Affairs, Office of the Auditor General, Taituarā, Infrastructure New Zealand and New Zealand Green Investment Finance. The importance of capital investment in infrastructure has been a focus over the past year, with LGFA actively engaging with councils, central Government and investors in relation to the work being progressed on the three waters reform project.

This year, LGFA were proud to be principal sponsor for the 2021 Taituarā LGFA Local Government Excellence Awards.

Financial markets best practice and influence

- Knowledge sharing
- Audit and risk independence
- Best practice risk management framework
- Credit metrics
- External rating / lower margin borrowing
- Operational excellence
- Product and process improvement
 - CCO lending
 - Bills
 - Flexible maturities
 - Standby facilities

Delivering operational best practice and efficiency across our issuance programme and lending services is a key objective for LGFA.

Over recent years, LGFA has invested significant resource in ongoing development of our risk management framework to reflect financial markets best practice, the objective being to ensure that our risks are managed effectively and comply with LGFA's governance and legislative requirements. Managing treasury risks is a critical component of LGFA's market operations and this year we engaged external consultants to assist in providing an independent assessment of our treasury risk management policies. The 'Managing risk' section of this report provides more information on our risk management processes.

Over the course of the reporting year, LGFA operations staff processed over 18,000 transactions with total gross cash flows in excess of \$24 billion without error. Where possible, LGFA employ straight-through processing to minimise operational risk across our treasury operations. Improving our information technology control environment to mitigate emerging risks from cyber threats was another key focus over the past year, with independent consultants assisting us with external penetration testing and advice on enhancing our cyber control environment

Diversity and inclusion

- Diversity policy and reporting
- **Equal opportunity**
- Māori language plan

Diversity at LGFA involves recognising and valuing the contribution that people can make because of their skills, experience, background and differing perspectives. LGFA values all employees by encouraging participation and providing opportunities for its people to succeed.

These diversity objectives are formalised in the LGFA Diversity Policy. Each year, management complete a diversity review which is reported through to the Board and, when undertaking recruitment, selection panels for interview are split by gender. The Corporate Governance section of this provides more information on diversity, including reporting diversity across staff and directors.

Capability and development

 Regular attendance for staff and directors at industry training and conference events

LGFA actively encourages professional development for directors and staff. LGFA provides funding for opportunities for professional development and membership of professional bodies and directors and staff are regular attendees at industry conferences.

Carbon footprint

- Toitū Carbonzero certification achieved in
- Increased use of meetings by video reduce need for physical travel
- · Paperless office use electronic where possible for transaction recording/record keeping.
- Physical offices minimal impact given small size

This year, LGFA directors have committed to reducing our carbon emissions over time. Our first target is cutting per employee emissions by 30% by 2030, compared with a 2018/19 base year.

To further our commitment to sustainability, LGFA have created a new position, Head of Sustainability. A key component of this new position is to promote carbon reduction awareness across all staff, including internal discussions across the organisation on LGFA's annual carbon reduction targets. LGFA has made progress with moving to a paperless environment, achieving a 60% reduction in paper use in the three years to June 2021.

Paper use

We have achieved a

Reduction

over the three years to June 2021

Toitū Carbonzero Certification

Toitū Envirocare offer carbon management and carbon neutral certifications for organisations, including tools to measure, reduce and offset greenhouse gas emissions. Toitū certifications meet and exceed the requirements of

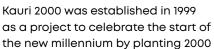


ISO standards and ensure consistent and comprehensive reporting, benchmarking and management under international best practice. Toitū carbonzero certification is accredited by the Joint Accreditation System of Australia and New Zealand (JAS-ANZ).

We are very pleased to report that LGFA has achieved Toitū carbonzero certification. The Toitū certification recognises the processes LGFA has put in place to measure our greenhouse gas (GHG) emissions, as well as management plans to reduce our company's emissions. Where LGFA are unable to eliminate emissions, these are offset through the purchase of high-impact carbon credits from a Gold Standard-certified international project.

Kauri 2000

In 2021, LGFA donated \$3,000 to Kauri 2000 to support their efforts in regenerating native trees in the Coromandel region.





kauri on the Coromandel Peninsula. To date the Trust has planted over 50,000 trees and continues to plant kauri throughout the Coromandel.



Green, social and sustainability lending

Ko te tuku pūtea taurewa mā te taiao, mā te hapori, mā te toitūtanga

A commitment to assist councils finance projects that promote environmental and social wellbeing in New Zealand.

LGFA recognises the risks inherent in climate change for councils and supports New Zealand's shift to a low-carbon economy.

As a council-controlled organisation under the Local Government Act 2002, LGFA is required to demonstrate social and environmental responsibility. Through its lending to its councils, LGFA acknowledges the importance of providing green, social or sustainability finance to its councils by financing projects that promote environmental and social wellbeing in New Zealand and progress the United Nations Sustainable Development Goals (UN SDGs) and which fund eligible 'green' and/or 'social projects under the principals, guidelines and standards noted below.

In our 2020 Annual Report, LGFA outlined that the development of its green, social and sustainability (GSS) lending programme to councils was underway. We are currently finalising the processes councils will follow in order to apply for Green, Social and Sustainable Loans (GSS Loans) from LGFA. We anticipate that LGFA will launch its GSS lending programme in the 2021/22 year following consultations with councils.

LGFA is also progressing work on the Sustainability Bond Framework (Framework) under which LGFA intends to issue and manage sustainable debt products. The Framework, built in compliance with market guidelines, adopts the following four key pillars:

- Use of Proceeds:
- Process for Project Evaluation and Selection;
- Management of Proceeds; and
- Transparency and Reporting.

LGFA will not initially look to issue GSS bonds from the Framework, preferring to build a portfolio of GSS loans to councils, then retrospectively consider issuing bonds under a GSS banner into the debt capital markets.

The Sustainable Development Goals

The United Nations' Sustainable Development Goals (SDG), which were adopted in 2015 by 193 countries including New Zealand, comprise 17 goals and 169 targets.

As part of our commitment to sustainability, LGFA will look to finance or refinance, indirectly via councils, projects and assets that deliver positive environmental and social outcomes and align with, and contribute towards meeting, the UN SDGs.

LGFA intends to offer GSS Loans across ten green project categories and six social project categories based on the International Capital Markets Association (ICMA) Green Bond Principles (GBP), Social Bond Principles (SBP) and Sustainability Bond Guidelines (SBG) as well as other evolving international principles, taxonomies, standards and market practice. ICMA has mapped its GBP and SBP to the UN SDGs to provide a broad frame of reference by which parties can evaluate the financing objectives of a green bond or social bond against the UN SDGs.

LGFA GSS Loan Categories

Green Project Categories

(addressing environmental challenges)

Social Project Categories

(addressing social issues for target populations)

The International Capital Markets Association (ICMA) June 2021 Green Bond Principles explicitly recognised several broad categories of eligibility for Green Projects, which contribute to environmental objectives such as: climate change mitigation, climate change adaptation, natural resource conservation, biodiversity conservation, and pollution prevention and control.

The ICMA June 2021 Social Bond Principles explicitly recognise several broad categories of eligibility for Social Projects. Social Projects directly aim to address or mitigate a specific social issue and/or seek to achieve positive social outcomes especially but not exclusively for a target population(s). A social issue threatens, hinders, or damages the well-being of society or a specific target population. For the avoidance of doubt, it is acknowledged that the definition of target population can vary depending on local contexts and that, in some cases, such target population(s) may also be served by addressing the general public.

The chart on the following page, while indicative, captures the most commonly used types of green projects supported, or expected to be supported by the Green Bond market. Green Projects include assets, investments and other related and supporting expenditures such as research and development that may relate to more than one category and/or environmental objective. Three environmental objectives (pollution prevention and control, biodiversity conservation and climate change adaptation) also serve as project categories in the list. As such, they refer to the projects that are more specifically designed to meet these environmental objectives.

Likewise, the chart outlines the list of social project categories and, while also indicative, captures the most commonly used types of projects supported, or expected to be supported, by the Social Bond market. Social Projects include assets, investment and other related and supporting expenditures, such as research and development that may relate to more than one category.

For each project category in the chart, the associated UN SDGs are labelled.

Green Project Categories and Mapping to UN SDGs

Social Project Categories and Mapping to UN SDGs

Energy Efficiency

SDGs

Green buildings

11 12

Clean Transportation

SDGs 9

Sustainable Water and **Wastewater Management**

SDGs 6 14

Renewable Energy

SDGs

Pollution Prevention and Control

SDGs

Sustainable Management of Living Natural Resources and Land Use

SDGs 14

Climate Change Adaptation

SDGs 13

Terrestrial and Aquatic Biodiversity Conservation

SDGs 14

Circular Economy and Eco-efficient Products

SDGs

Basic Infrastructure - Clean Water, Sewer, Transport 3 6 11 13

Access to Essential Services -**Education, Healthcare** SDGs 3 4 5 8

Affordable Housing

SDGs

Employment Generation

SDGs 8

Food Security

SDGs

Socioeconomic Advancement and Empowerment

SDGs 5 8 10 14 15

United Nations' Sustainable Development Goals

































Corporate governance

Ārahitanga ā-rangatōpū

NZX Corporate Governance Best Practice Code

The LGFA Board is committed to ensuring LGFA demonstrates ongoing commitment to strong and sound corporate governance.

LGFA is a listed issuer on the NZX Debt Market and this section sets out LGFA's compliance with the eight core principles underpinning the NZX Corporate Governance Best Practice Code 2020.

LGFA considers that its governance practices have not materially differed from the NZX Code for the year ended 30 June 2021. Areas where LGFA has implemented alternative measures to the Code are as follows:

An issuer should establish a nomination committee to recommend director appointments to the board.	LGFA's process for director appointments to the board is governed by its Constitution, the process for which is outlined on page 48
An issuer should have a remuneration committee which operates under a written charter.	Director remuneration is determined by an Ordinary Resolution of shareholders and executive remuneration is determined by the board, the process for which is outlined on page 51

The following governance documents referred to in this section are available on the LGFA website: Igfa.co.nz/about-Igfa/governance:

- LGFA Constitution
- Shareholders Agreement
- · Code of Ethics
- **Board Charter**
- Audit and Risk Committee Charter

- Internal Audit Charter
- Diversity Policy
- Remuneration Policy
- LGFA Foundation Polices

Principle 1

Code of ethical behaviour

Directors should set high standards of ethical behaviour, model this behaviour and hold management accountable for these standards being followed throughout the organisation

Code of Ethics

LGFA has adopted a formal Code of Ethics, incorporating its Conflicts of Interest and Code of Conduct policies, which sets out the standards and values that directors and employees are expected to follow.

Impartiality and transparency in governance and administration are essential to maintaining the integrity of LGFA. Accordingly, the Conflicts of Interest Policy provides guidance to directors and employees in relation to actual and potential conflicts of interest, including specific guidance on managing potential conflicts that may arise for non-independent directors. Directors and employees are expected to avoid all actions, relationships and other circumstances that may impact on their ability to exercise their professional duties.

The Code of Conduct Policy requires employees and directors to maintain high standards of integrity and conduct by clearly setting out standards for expected behaviour. In addition, the policy sets out LGFA's commitment to employees to act in a fair and reasonable manner, while providing a fair and safe working environment.

Protected Disclosures and Whistle Blowing

The LGFA Protected Disclosures and Whistle Blowing Policy outlines procedure, support and protection to persons who disclose information which they reasonably believe to be about serious wrong-doing in or by LGFA.

Financial Products Trading Policy

The LGFA Financial Products Trading Policy, which applies to directors, employees and contractors, details the policy and rules for dealing in listed debt securities issued by LGFA and any other LGFA quoted financial products.

Principle 2 **Board composition and performance**

To ensure an effective Board, there should be a balance of independence, skills, knowledge, experience and perspectives.

LGFA Board Charter

The LGFA Board Charter sets out the roles and responsibilities of the LGFA Board. The Charter states that role of the Board is to ensure that LGFA achieves its goals. Having regard to its role, the Board will direct, and supervise the management of the business and affairs of LGFA, including:

- ensuring that LGFA's goals are clearly established, and that strategies are in place for achieving them;
- establishing policies for strengthening LGFA's performance;
- ensuring strategies are in place for meeting expectations set out in the current Statement of Intent and monitoring performance against those expectations, in particular LGFA's primary objective of optimising the debt funding terms and conditions for participating local authorities;
- · monitoring the performance of management;
- appointing the CEO, setting the terms of the CEO's employment contract and, where necessary, terminating the CEO's employment;

- deciding on whatever steps are necessary to protect LGFA's financial position and the ability to meet its debts and other obligations when they fall due, and ensuring that such steps are taken;
- ensuring that LGFA's financial statements are true and fair and otherwise conform with law;
- ensuring that LGFA adheres to high standards of ethics and corporate behaviour; and
- ensuring that LGFA has appropriate risk management/regulatory compliance policies in place. In the normal course of events, day-to-day management of LGFA will be in the hands of management. The Board will satisfy itself that LGFA is achieving its goals, and engaging and communicating with Shareholders Council; and
- engaging and communicating with shareholders.

Board composition

The LGFA Board comprises five independent directors and one non-independent director. An independent director is a director who, within five years prior to appointment, was not an employee of any shareholder, employee of a councilcontrolled organisation owned by a shareholder, or a councillor of any local authority which is a shareholder.

The directors of LGFA as at 30 June 2021



Craig Stobo **Independent Chair**

BA (Hons) Economics First Class, Otago; C.F.Inst.D Associate Member CFA Society New Zealand

Craig has worked as a diplomat, economist, investment banker and Chief Executive Officer of BT Funds Management (NZ) Limited. He has completed the Advanced Management Programme at Wharton Business School in Philadelphia, authored reports to the New Zealand Government on the Taxation of Investment Income (which led to the PIE regime), and the creation of New Zealand as a funds domicile. He currently chairs the listed companies Precinct Properties New Zealand Limited and AIG Insurance (NZ Board). He has directorship and private equity interests in financial services and other businesses.



John Avery **Independent Director**

LLB, C.F.Inst.D

John was Managing Partner, then Chairman of Hesketh Henry. He was a director of The Warehouse Group Limited, several start-up businesses, a number of CCOs, an industry cooperative 'ITM', Regional Facilities Auckland Limited and Spider Tracks Limited. He is currently a Trustee of the Royal New Zealand Ballet.



Philip Cory-Wright **Independent Director**

LLB (Hons), BCA Business Management, INFINZ (Cert), C.F.Inst.D

Philip is a solicitor of the High Court of New Zealand and Victoria. He has worked as a corporate finance adviser in New Zealand to the corporate sector on debt and equity matters for more than 30 years. He is currently a director of Powerco, Matariki Forests, South Port New Zealand and Papa Rererangi I Puketapu (New Plymouth Airport). Philip is also a strategic adviser to clients in the energy and infrastructure sectors. He was a member of the Local Government Infrastructure Expert Advisory Group tasked with advising the Minister of Local Government on improvements in local government infrastructure efficiency.



CA, BBS, BAgrSci, INFINZ (Cert), M.Inst.D

Non-Independent Director CA, BBS, BAgrSci, INFINZ (Cert), M.Inst.D Mike has worked for Citibank in its financial market section and held accountancy and treasury roles in the health sector and at 30 June 2021 was Treasurer at the Greater Wellington Regional Council. He is an independent member Whanganui District Council Audit and Risk Committee and past Deputy Chair of the LGFA Shareholders Council.



Linda Robertson **Independent Director**

B.Com, Dip Banking, INFINZ (Distinguished Fellow), C.F.Inst.D, GAICD

Linda is professional company director with over 20 years governance experience, combined with 30 years senior financial management experience having worked in both the banking and energy sectors in New Zealand.

Linda holds a Bachelor of Commerce Degree and a Diploma in Banking. Linda is a Certified Treasury Professional, a Distinguished Fellow of the Institute of Finance Professionals New Zealand (INFINZ), a Graduate Member of the Australian Institute of Company Directors, a Certified Fellow of the Institute of Directors in New Zealand and a Fellow of Governance NZ.

Linda is currently chair of Crown Irrigation Investments, Central Lakes Trust and Central Otago District Council's Audit and Risk Committee. She is a director of Kiwi Wealth, Dunedin City Holdings and Alpine Energy. Linda is also a member of the Capital Markets Advisory Committee and the Risk and Audit Committee of The Treasury.



Anthony Quirk Independent Director

BCA Hons (First Class), INFINZ (Fellow), M.Inst.D

Anthony is an experienced financial services sector professional with over thirty years executive experience in the sector. He has a varied portfolio of governance interests with an emphasis on areas that improve or contribute to communities. He is a Fellow of the Institute of Finance Professionals New Zealand (INFINZ) and is a former Chairman of that organisation. He was previously Chair of the Asset Management Advisory Board of the New Zealand Exchange, Deputy Chair and Board member of the New Zealand Society of Investment Analysts and a previous member of the Financial Reporting Standards Board of the New Zealand Society of Accountants.

Director

Craig Stobo (Chair)

Director

AIG Insurance NZ Limited Appello Services Limited

Precinct Properties New Zealand Limited

Director/Shareholder

Biomarine Group Limited

Elevation Capital Management Limited

Legend Terrace Limited

Saturn Portfolio Management Limited

SouthWest Trustees Limited

Managing Director/Shareholder

Stobo Group Limited

John Avery

Trustee

Royal New Zealand Ballet

Philip Cory-Wright

Director

Matariki Forest Group Limited

Papa Rererangi i Puketapu (New Plymouth Airport)

.....

.....

•••••

Powerco Limited

South Port New Zealand Limited

Anthony Quirk

Non-Executive Director/Shareholder

Milford Asset Management Limited (and associated subsidiaries)

Chair

Humanitix, New Zealand Milford Foundation

Linda Robertson

Chair

Central Lakes Trust and associated subsidiary Central Otago District Council, Audit & Risk Committee

Crown Irrigation Investments Limited

Director

Alpine Energy Limited

Central Lakes Direct Limited

Dunedin City Holdings Limited

Dunedin City Treasury Limited

Dunedin Railways Limited

Dunedin Stadium Property Limited

Office of the Auditor-General and Audit New

Zealand, Audit and Risk Committee

The Treasury, Capital Markets Advisory Committee

The Treasury, Risk and Audit Committee

Mike Timmer

Member

Whanganui District Council Risk & Audit Committee

Staff

Mark Butcher

New Plymouth PIF Guardians Limited Waikato-Tainui Group Investment Committee

Member

Guardians of New Zealand Superannuation, **Nominating Committee**

Neil Bain

Chair

Central Hawkes Bay District Council, Audit & Risk Committee

.....

Directors did not hold any interests in debt securities (including listed bonds) in the company as at 30 June 2021

Nomination of Directors

Director nominations can only be made by a shareholder by written notice to LGFA and the Shareholders' Council, with not more than three months, nor less than two months before a meeting of shareholders. All valid nominations are required to be sent by LGFA to all persons entitled to attend the meeting.

Retirement and re-election of Directors

Directors are appointed to the Board by an Ordinary Resolution of shareholders. At each Annual General Meeting, two directors must retire, but can offer themselves for re-election. The directors who retire each year are one each of the independent and non-independent, who have been longest in office since their last appointment or, if there are more than one of equal term, those determined by lot, unless the Board resolves otherwise.

Director tenure and meetings of the Board

Director	Date commenced in office	Board meetings held/attended	Audit and Risk Committee held/ attended
Craig Stobo (Chair)	1 December 2011	7/7	N/A
John Avery	1 December 2011	7/7	N/A
Philip Cory-Wright	1 December 2011	7/7	4/4
Anthony Quirk	21 November 2017	7/7	4/4
Linda Robertson	24 November 2015	7/7	4/4
Mike Timmer	24 November 2015	7/7	4/4

Board performance review

The Board has an annual formal self-assessment to assess director, board and committee performance. In addition, Board performance is reviewed by external consultants on a periodic basis.

Director and staff capability

LGFA is committed to ongoing education and regularly invites directors and staff to attend relevant industry conferences and training events, as well as organising for industry experts to attend and present to directors at Board meetings.

Diversity

LGFA is committed to promoting a culture that supports both workplace diversity and inclusion within the organisation.

LGFA has formally adopted a Diversity Policy which applies to both LGFA employees and directors. Diversity and inclusiveness at LGFA involves recognising the value of individual differences and managing them in the workplace. Diversity in this context covers gender, age, ethnicity, cultural background, sexual orientation, religious belief, disability, education and family responsibilities.

Appointments to the LGFA Board are made in accordance with LGFA's Constitution and the Shareholders Agreement.

Gender diversity of directors



Female 1, Male 5



Female 1, Male 5

Gender diversity of employees



Female 3, Male 6



Female 2, Male 5

Indemnities and insurance

Under LGFA's constitution, LGFA indemnifies directors for potential liabilities and costs they may incur for acts of omission in their capacity as directors. LGFA has arranged directors' and officers' liability insurance covering directors and management acting on behalf of the company. Cover is for damages, judgements, fines, penalties, legal costs awarded and defence costs arising from wrongful acts committed while acting for LGFA. The types of acts that are not covered are dishonest, fraudulent, malicious acts, or omissions, wilful breach of statute or regulation, or duty to LGFA, improper use of information to the detriment of LGFA, or breach of professional duty.

Principle 3 **Board** committees

The Board should use committees where this will enhance its effectiveness in key areas, while still retaining board responsibility.

Audit and Risk Committee

The LGFA Audit and Risk Committee is a committee of the Board.

The Audit and Risk Committee is governed by its own Charter which states that the purpose of the Committee is to provide advice, assurance and observations to the Board relating to the effectiveness and adequacy of internal control and risk management systems, processes and activities across LGFA. The Committee assists the Board to fulfil its duties by considering, reviewing and monitoring:

- Risk management framework and processes;
- Internal control environment and mechanisms;
- Operations and effectiveness of the internal audit function:
- Preparation and audit of financial statements;
- Integrity of performance information, including financial reporting;

- Governance framework and process;
- Policies, processes and activities to ensure compliance with legislation, policies and procedures; and
- Statutory/regulatory disclosure and reporting and performance against Statement of Intent targets.

Audit and Risk Committee members are appointed by the Board. Membership comprises at least three directors, the majority of whom must be independent. The members of the Audit and Risk Committee as at the date of this Annual Report are:

- Linda Robertson (Chair)
- Philip Cory-Wright
- Anthony Quirk
- Mike Timmer

Principle 4 Reporting and disclosure The Board should demand integrity in financial and non-financial reporting, and in the timeliness and balance of corporate disclosures.

The Board is committed to ensuring the highest standards are maintained in financial reporting and disclosure of all relevant information.

The Audit and Risk Committee has responsibility to provide assurance to the Board that due process has been followed in the preparation and audit of the financial statements and to ensure there are appropriate processes and activities to ensure compliance with relevant regulatory and statutory requirements.

LGFA has adopted a formal Continuous Disclosure Policy, the requirements of which ensure that LGFA

meets the continuous disclosure requirements of the NZX Listing Rules including the disclosure for material environmental, social and governance (ESG) factors.

The GRI sustainability reporting standards are the most widely adopted global standards for sustainability reporting and this year's annual report has been prepared to meet the requirements of the Global Reporting Initiative (GRI) Standards (core option).

Principle 5 Remuneration

The remuneration of directors and executives should be transparent, fair and reasonable.

The remuneration of the Board reflects LGFA's size and complexity and the responsibilities, skills, performance and experience of the directors. A specialist independent adviser is used periodically to ensure the remuneration is appropriate.

Board remuneration is determined by an Ordinary Resolution of shareholders. The current board remuneration was approved by shareholder resolution at the Annual General Meeting on 21 November 2019.

Director annual fee breakdown

Position. Fees per annum	2021	2020
Board Chair	\$102,000	\$102,000
Audit and Risk Committee Chair	\$63,000	\$63,000
Director / ARC Member	\$59,000	\$59,000
Director	\$57,000	\$57,000

Director	2021	
Craig Stobo	\$102,000	
John Avery	\$57,000	,
Philip Cory-Wright	\$59,000	,
Anthony Quirk	\$59,000	,
Linda Robertson	\$63,000	
Mike Timmer	\$59,000	,
Total	399,000	,

The remuneration of the CEO is determined by the Board and is reviewed annually taking into consideration the scope and complexity of the position with reference to the remuneration of CEOs of similar organisations. A specialist independent adviser is used periodically to ensure the remuneration is appropriate.

The CEO remuneration package comprises a fixed cash component of \$556,200 per annum as at 30 June 2021 (\$530,000, 2020) and an at-risk shortterm incentive of the fixed cash component. The short-term incentive payment is made annually at the Board's discretion subject to the CEO and LGFA meeting a range of specific performance objectives for the respective financial year.

Chief Executive remuneration

Per annum	2021	2020
Salary	\$556,200	\$530,000
Taxable benefits	-	-
Subtotal	\$556,200	\$530,000
Pay for Performance STI	\$83,430	\$79,500
Kiwisaver Employer Contribution	\$25,400	\$24,000
Total remuneration	\$665,030	\$609,500

Staff remuneration

Total remuneration	2021	
\$150,000 to \$159,999	1	
\$190,000 to \$199,999	1	
\$210,000 to \$219,999	1	
\$320,000 to \$329,999	1	
\$330,000 to \$339,999	1	
\$660,000 to \$669,999	1	
Total staff receiving \$100,000 or more	6	

Principle 6 Risk management Directors should have a sound understanding of the material risks faced by the issuer and how to manage them. The Board should regularly verify that the issuer has appropriate processes that identify and manage potential and material risks.

LGFA continually reviews its core business risks. This review process includes the identification and assessment of core business risks which are ranked using predetermined criteria for both the likelihood and potential impact of each risk. LGFA maintains a company-wide risk register which records all identified risks, potential impacts and the controls and mitigation strategies used to manage the risks.

The Audit and Risk Committee assists the Board by considering, reviewing and monitoring LGFA's risk management framework and processes, and the internal control environment and mechanisms.

A detailed description of LGFA's risk management processes, including managing treasury exposures, is detailed in the Managing Risk section of this report.

Internal audit

LGFA has an internal audit function to provide assurance that its risk management, governance and internal controls are operating effectively.

The Audit and Risk Committee has responsibility for oversight of the internal audit function, including:

- Reviewing the Internal Audit Charter, the operations of the internal audit and organisational structure of the internal audit function;
- Approving the annual audit plan;
- Reviewing the effectiveness of the internal audit function; and
- Meeting separately with the internal auditor to discuss any matters that the Audit and Risk Committee or Internal Audit considers should be discussed privately.

Health and safety

LGFA is committed to a safe and healthy work environment and has adopted a Health and Safety Policy that clearly sets out the duty of directors and staff under the Health and Safety at Work Act 2015. A staff health and safety committee has been established with responsibility to continuously review health and safety issues and ongoing compliance with the Act, with reporting to the Board on health and safety issues at each Board meeting.

Principle 7 **Auditors**

The Board should ensure the quality and independence of the external audit process.

External audit

The external audit of LGFA is conducted in accordance with Section 14 of the Public Audit Act 2001, including the appointment of the external auditors of LGFA by the Auditor-General.

The Audit and Risk Committee has responsibility for all processes relating to the audit of financial statements, including the setting of audit fees and ensuring the independence and objectivity of the auditors.

The external audit of LGFA is conducted in accordance with a formal external audit plan which is reviewed and approved by the Audit and Risk Committee on an annual basis. The external auditor attends LGFA's Annual General Meeting.

Principle 8 Shareholder rights and relations

The Board should respect the rights of shareholders and foster constructive relationships with shareholders that encourage them to engage with the issuer.

LGFA has 31 shareholders, comprising the New Zealand Government (20%) and the following 30 councils:

Auckland Council

Bay of Plenty Regional Council

Christchurch City Council

Gisborne District Council

Greater Wellington Regional Council

Hamilton City Council

Hastings District Council

Hauraki District Council

Horowhenua District Council

Hutt City Council

Kapiti Coast District Council

Manawatu District Council

Marlborough District Council

Masterton District Council

New Plymouth District Council

Otorohanga District Council

Palmerston North City Council

Selwyn District Council

South Taranaki District Council

Tasman District Council

Taupo District Council

Tauranga City Council

Thames-Coromandel District Council

Waimakariri District Council

Waipa District Council

Wellington City Council

Western Bay of Plenty District Council

Whakatane District Council

Whanganui District Council

Whangarei District Council.

Foundation documents

The LGFA Constitution and the Shareholders Agreement are foundation documents.

The Constitution defines the rights and the exercise of powers of shareholders, the acquisition and redemption of company shares, proceedings

of shareholder meetings, voting at meetings and the right to demand polls, shareholder proposals and review of management.

The Shareholders Agreement is an agreement between LGFA and its shareholders which clearly defines LGFA's business, its objectives, the role of the Board, the establishment of the Shareholders Council and the approval rights of the shareholders.

LGFA Shareholders Council

The LGFA Shareholders Council comprises five to ten appointees from the Council Shareholders and the New Zealand Government. The role of the Shareholders Council comprises the following:

- Review and report performance of LGFA and the Board;
- Recommendations to shareholders as to the appointment, removal, replacement and remuneration of directors:
- Recommendations to shareholders as to any changes to policies, or the Statement of Intent (SOI), requiring their approval;
- Update shareholders on LGFA matters and to coordinate shareholders on governance decisions.

Members of the Shareholders Council as at 30 June 2021

- Alan Adcock, Whangarei District Council, Chair
- John Bishop, Auckland Council, Deputy Chair
- Mohan de Mel, Tauranga City Council
- David Bryant, Hamilton City Council
- Kumaren Perumal, Western Bay of Plenty **District Council**
- Debbie Hyland, Bay of Plenty Regional Council
- Martin Read, Wellington City Council
- Mike Drummond, Tasman District Council
- Miles McConway, Christchurch City Council
- Richard Hardie/Oliver Martin, New Zealand Government

Managing risk Ko te whakahaere tūraru

An effective risk management framework is a critical component of LGFA's business structure for managing the company's exposure to business and treasury risks arising from its business operations of raising and on-lending funds to local councils.

The objective of LGFA's risk management

function is to ensure that effective controls and frameworks are implemented to manage risks effectively and in compliance with LGFA's governance and legislative requirements. The risk management function ensures that LGFA can achieve its objectives, as set out in the Statement of Intent, within the risk appetite of the company's shareholders and Board.

The objective of LGFA's risk management **framework** is to ensure that the organisation operates within shareholder and Board-approved risk limits. LGFA's approach to risk management is

The LGFA Board oversees the risk appetite of the organisation and ensures that it is consistent with the constitution and shareholders agreement.

based on the following core elements:

The risk appetite is reflected in policies approved by the Board and Audit and Risk Committee.

- LGFA management implements policies and controls to ensure that all relevant risks are identified, monitored, measured and managed effectively.
- The Internal Audit (IA) and risk and compliance function provide assurance to both the Board and the Audit and Risk Committee on the performance of internal controls and risk management systems.

LGFA adopts the three lines of defence model to ensure that essential risk management functions adopt a systematic approach that reflects industry best practice:

- The first line of defence establishes risk ownership within the company and is represented by its operational risk and control processes. LGFA managers are responsible for identifying controls, maintaining effective controls and mitigating risks.
- The second line of defence ensures that the operational risk and control processes are actively and appropriately managed by processes such as the regular review of risk reports and compliance monitoring against the risk management framework.
- The third line of defence is the independent assurance provided by both the internal and external audit functions which review and highlight control weaknesses and inefficiencies to management and the Board.

LGFA risk register

The LGFA risk register is a key component of the company's risk management framework.

The key objective of the LGFA risk register is to ensure that the company assesses the inherent risks faced by the business on an ongoing basis.

The risk register

- Identifies the inherent risks that LGFA is exposed to when conducting its core business activities;
- Assesses the likelihood and potential impact of the inherent risks on the business;
- Describes the internal control framework and management processes for managing and mitigating the identified inherent risks;
- Provides commentary on internal audit coverage of the identified inherent risks; and
- Provides an overall inherent and residual risk assessment and compares these to approved risk appetite settings.

The risk register is reviewed monthly by management and at each meeting of the Audit and Risk Committee.

Treasury risk management

LGFA funds itself through domestic and international wholesale and retail debt capital markets, with the funds raised on-lent to member councils. LGFA activities are governed by the Local Government Borrowing Act 2011, the Local Government Act 2002, and the Companies Act 1993. In addition, the company is required to comply with Foundation Policies outlined in the Shareholders Agreement. Any change to the Foundation Policies require shareholders consent.

LGFA's risk management uses an approved risk identification and assessment framework to actively monitor and manage all treasury and financial risks by applying best practice risk management principles, processes and practices.

LGFA has treasury exposures arising from its normal business activities that principally relate to the raising and on-lending of funds. LGFA manages treasury exposures under a Board-approved Treasury Policy, the objectives for which are to:

- Effectively manage treasury risks, within approved compliance limits, to protect LGFA's capital position and Net Interest Margin over time.
- Fund member councils in the most costeffective manner and in accordance with LGFA's operating principles, values and objectives.
- Protect LGFA's assets and prevent unauthorised transactions.

- Promote professional expertise of financial and management control to all external parties.
- Minimise operational risk by maintaining adequate internal controls, systems and staffing competencies.
- Provide timely reporting to the Board with meaningful and accurate reporting of interest rate exposures, liquidity, asset and liability maturity, funding, counterparty credit, performance and policy compliance.

Specific treasury exposures relate to liquidity, interest rate/market risk, foreign exchange, counterparty credit, operational and lending risks.

Liquidity risk

Liquidity risk is the potential inability to meet financial obligations when they become due, under normal or abnormal/ stressed operating conditions.

Liquidity risk is managed using a forecast cashflow approach measured over 30-day, 90-day and one-year periods. LGFA is required to maintain sufficient liquidity (comprising a government standby facility, and holdings of cash and liquid investments) to support 12 months operating and funding commitments.

Interest rate risk / market risk

Interest rate risk is the risk that financial assets may re-price/ mature at a different time and/ or by a different amount than financial liabilities.

Interest rate / market risk is managed using Value at Risk (VaR) and Partial Differential Hedge (PDH) limits to mitigate the potential change in value of the balance sheet due to changes in interest rates.

Value at Risk calculates the potential amount a portfolio could be expected to lose, 5% of the time, over a given time period. It is calculated using historical changes in underlying risk variables and applying those changes to the current portfolio.

VaR is measured over a daily time horizon with a 95% confidence interval. A daily 95% VaR exposure of \$1 million means that there is a 5% chance that the portfolio could potentially lose more than \$1 million over the next business day.

Partial Differential Hedge measures the sensitivity of a portfolio to a one basis point change in underlying interest rates. For example, a PDH of NZD\$100,000 means that the portfolio value will increase by NZD\$100,000 for a one basis point fall in interest rates.

In addition, LGFA also undertakes scenario analysis to model the potential effect of changing market environments on the balance sheet.

Counterparty credit risk

Counterparty credit risk is the risk of financial loss arising from a counterparty defaulting on an investment, security and/or financial instrument where LGFA is a holder or party.

Counterparty credit risk is managed through counterparty limits for investments. These limits are determined as a function of the term of investment, liquidity and credit quality of the counterparty (as measured by a recognised credit rating).

Counterparty risk on derivative contracts is mitigated by transacting all derivative trades through the Treasury (New Zealand Debt Management) as the counterparty.

Investment is restricted to approved financial instruments listed in the Treasury Policy.

Foreign currency risk

Foreign currency risk is the risk of an adverse change in the fair value of a financial instrument due to a change in foreign exchange rates.

Exposure to foreign currency risk could exist if LGFA accesses foreign capital markets for funding purposes. To date, all funding has been sourced through the New Zealand domestic currency.

Foreign exchange risk would be managed through a requirement to fully hedge back to floating rate New Zealand dollar the full amount and term of all foreign currency funding and cash flows.

Operational risk

Operational risk, with respect to treasury management, is the risk of financial and/or reputation loss arising from human error, fraud, negligent behaviour, system failures and inadequate procedures and controls.

Operational risk is managed using internal controls and procedures across operational functions. Segregation of duties between staff members who have the authority to enter transactions with external counterparties and the staff who control, check and confirm such transactions is a cornerstone internal control principle.

Financial instruments are not entered into if the systems, operations and internal controls do not satisfactorily support the measurement, management and reporting of the risks associated with the instrument.

Lending risk

Lending risk is the risk of financial loss that could occur from lending funds to councils or council-controlled organisations.

LGFA provides debt funding to New Zealand local government councils and council-controlled organisations, subject to board approval.

The LGFA Board have ultimate discretion on approving member councils or Council controlled organisations which LGFA can then lend to.

All member councils and council controlled organisations that borrow from LGFA:

Provide debenture security in relation to their borrowing from LGFA and related obligations. and (if relevant), equity commitment liabilities to LGFA and (if relevant) guarantee liabilities to a security trustee approved for LGFA's creditors.

- Where LGFA is the only lender to a councilcontrolled organisation, a general security arrangement (GSA) might be used in place of a debenture security.
- Are required to become a party to a deed of guarantee and an equity commitment deed if the principal amount of their borrowings is at any time equal to, or greater than, NZD 20 million.
- Issue securities (bonds/floating rate notes/ commercial paper) to LGFA (ie. not enter into facility arrangements).
- Comply with their own internal borrowing policies.
- Comply with the financial covenants outlined in the table below, provided that:
 - Unrated borrowers or borrowers with a long-term credit rating lower than 'A' equivalent can have bespoke financial covenants that exceed the:
 - Lending policy covenants outlined in the following table only with the approval of the Board;
 - Foundation policy covenants outlined in the following table only with the approval of an Ordinary Resolution of shareholders.

- Borrowers with a long-term credit rating of 'A' equivalent or higher can have bespoke financial covenants that exceed the foundation policy covenants only with the approval of an Ordinary Resolution of shareholders.
- Any Board or Ordinary Resolution approval of bespoke financial covenants will only be provided after a robust credit analysis and any approval must also include bespoke reporting and monitoring arrangements.
- Non-compliance with the financial covenants will either preclude a member council from borrowing from the LGFA or, in the case of existing council borrowers', trigger an event of review. An event of default will occur when (among other things) a council fails to meet an interest or principal payment (subject to grace periods). An event of default will enable the LGFA to accelerate a council's repayment of loans.
- Financial covenants are measured on a parent council only basis, not consolidated group, unless requested by a parent council and approved by the LGFA Board.

Financial covenant	Lending policy covenants Unrated councils	Foundation policy covenants Rated councils
Net debt/ total revenue	<175%	<280%
Net interest / total revenue	<20%	<20%
Net interest/ annual rates income	<25%	<30%
Liquidity	>110%	>110%

On 30 June 2020, a Special General Meeting of Shareholders approved a change to the Net Debt/ Total Revenue covenant contained within the Foundation Policy Covenants. For the financial year ending June 2020 a covenant limit of 250% applied. This increases to 300% for the June 2021 and June 2022 years and then reduces by 5% for each of the subsequent years until 280% applies from the June 2026 year.

- Net debt is defined as total consolidated debt less liquid financial assets and investments.
- Total revenue is defined as cash earnings from rates, government grants and subsidies, user charges, interest, dividends, financial and other revenue and excludes non-government capital contributions, eg. developer contributions and vested assets.

- Net interest is defined as the amount equal to all interest and financing costs less interest income for the relevant period.
- Annual rates income is defined as the amount equal to the total revenue from any funding mechanism authorised by the Local Government (Rating) Act 2002 together with any revenue received from other local governments for services provided and for which the other local governments rate.
- Liquidity is defined as external debt plus committed loan facilities plus liquid investments divided by external debt.

Financial statements

Nga taukī pūtea

St	atement of comprehensive income	59
St	atement of changes in equity	59
St	atement of financial position	60
St	atement of cash flows	61
No	otes to the financial statements	62
1.	Reporting entity	
2.	Statement of compliance	62
3.	Basis of preparation	62
Re	evenue and expenditure	64
4.	Net interest income	64
5.	Other operating income	64
6.	Operating expenses	65
Fir	nancial instruments	65
7.	Financial instruments accounting policy	65
8.	Derivative financial instruments	67
9.	Hedge accounting	68
10.	Offsetting	68
11.	Receivables	69
12	Loans	70
13.	Other assets	72
14.	Payables and provisions	72
15.	Bills	72
16.	Treasury stock and bond repurchases	73
17.	Bonds	74
18.	Borrower notes	75
19.	Other liabilities	75
20.	Operating leases	75

Risk management	.75
21. Financial risk management	75
22. Market risk	75
23. Interest rate risk	76
24. Credit risk	77
25. Liquidity risk	78
26. Contractual cash flows of financial	
instruments	79
Capital and dividends	80
27. Share capital	80
28. Shareholder information	80
29. Capital management	8
30. Dividend	8
Other Notes	. 81
31. Reconciliation of net profit to net cash flow	
from operating activities	8
32. Capital commitments	8
33. Contingencies	8
34. Related parties	8
35. Subsequent events	82
ndependent auditors report	.83

Statement of comprehensive income

For the year ended ended 30 June 2021 in \$000s

	N e	2021	2020
Interest income		377,222	370,220
Interest expense		357,685	351,941
Net interest income	4	19,537	18,279
Other operating income	5	184	-
Total operating income		19,721	18,279
Operating expenses	6	7,714	7,657
Net operating profit		12,007	10,623
Total comprehensive income		12,007	10,623

Statement of changes in equity

For the year ended 30 June 2021 in \$000s

	Note	Share capital	Retained earnings	Total equity
Equity as at 30 June 2019		25,000	49,149	74,149
Net operating profit			10,623	10,623
Total comprehensive income for the year			10,623	10,623
Dividend paid on 6 September 2019			(1,155)	(1,155)
Equity as at 30 June 2020		25,000	58,616	83,616
Net operating profit			12,007	12,007
Total comprehensive income for the year			12,007	12,007
Dividend paid on 4 September 2020			(879)	(879)
Equity as at 30 June 2021	28	25,000	69,744	94,744

These statements are to be read in conjunction with the notes to the financial statements.

The Board of Directors of the New Zealand Local Government Funding Agency Limited authorised these statements for issue on 30 August 2021.

Craig Stobo, Director

Wreeko

Linda Robertson, Director **Board Chair** Chair, Audit and Risk Committee

Statement of financial position

As at 30 June 2021 in \$000s

	Note	2021	2020
Assets			
Financial assets			
Receivables	11	43,587	-
Cash and bank balances		391,835	165,826
Marketable securities		768,453	589,124
Deposits		654,961	499,824
Derivatives in gain	10	559,635	1,018,775
Loans	12	12,065,668	10,899,756
Non-financial assets			
Prepayments		683	642
Other assets	13	345	419
Total assets		14,485,167	13,174,365
Equity			
Share capital	27	25,000	25,000
Retained earnings		69,744	58,616
Total equity		94,744	83,616
Liabilities			
Financial liabilities			
Payables and provisions	14	40,900	705
Bills	15	609,624	647,021
Bond repurchases	16	110,220	202,755
Derivatives in loss	10	187,098	19,075
Bonds	17	13,217,759	12,038,468
Borrower notes	18	224,281	182,272
Non-financial liabilities			
Other liabilities	19	539	453
Total liabilities		14,390,422	13,090,748
Total equity and liabilities		14,485,167	13,174,365

Statement of cash flows

For the year ended 30 June 2021 in \$000s

Note	2021	2020
Cash Flow from Operating Activities		
Cash applied to loans 12	(1,127,002)	(1,556,491)
Interest paid on bonds issued	(437,257)	(381,666)
Interest paid on bills issued	(2,100)	(6,609)
Interest paid on borrower notes	(3,918)	(745)
Interest paid on bond repurchases	(674)	(333)
Interest received from loans	153,340	223,829
Interest received from cash & cash equivalents	909	372
Interest received from marketable securities	12,059	6,729
Interest received from deposits	6,555	5,713
Net interest on derivatives	288,127	171,367
Cash proceeds from provision of standby facilities	184	
Payments to suppliers and employees	(7,470)	(7,452)
Net cash flow from operating activities 31	(1,117,249)	(1,545,287)
Cashflow from Investing Activities		
Purchase of marketable securities	(194,125)	(335,676)
Purchase of deposits	(155,612)	(362,980)
Net Cashflow from Investing Activities	(349,737)	(698,656)
Cashflow from Financing Activities		
Cash proceeds from bonds issued 17	1,951,673	2,146,925
Cash proceeds from bills issued	(37,397)	143,773
Cash proceeds from bond repurchases	(134,838)	177,874
Cash proceeds from borrower notes	42,760	(24,066)
Dividends paid	(878)	(1,155)
Cash applied to derivatives	(128,326)	(89,782)
Net Cashflow from Financing Activities	1,692,994	2,353,570
Net (Decrease) / Increase in Cash	226,009	109,627
Cash, Cash Equivalents and Bank overdraft at beginning of year	165,826	56,198
Cash, Cash Equivalents and Bank overdraft at end of year	391,835	165,826

Notes to the financial statements

1. Reporting entity

The New Zealand Local Government Funding Agency Limited (LGFA) is a company registered under the Companies Act 1993 and is subject to the requirements of the Local Government Act 2002.

LGFA is a council-controlled organisation as defined under section 6 of the Local Government Act 2002. LGFA is a limited liability company incorporated and domiciled in New Zealand.

The primary objective of LGFA is to optimise the debt funding terms and conditions for participating borrowers.

The registered address of LGFA is Level 8, City Chambers, 142 Featherston Street, Wellington Central, Wellington 6011.

The financial statements are as at and for the year ended 30 June 2021.

These financial statements were authorised for issue by the Directors on 30 August 2021.

2. Statement of compliance

LGFA is an FMC reporting entity under the Financial Markets Conduct Act 2013 (FMCA). These financial statements have been prepared in accordance with that Act and the Financial Reporting Act 2013. LGFA's bonds are quoted on the NZX Debt Market.

LGFA is a profit orientated entity as defined under the New Zealand Equivalents to International Financial Reporting Standards (NZ IFRS).

The financial statements have been prepared in accordance with New Zealand Generally Accepted Accounting Practice (NZ GAAP) and they comply with NZ IFRS and other applicable Financial Reporting Standard, as appropriate for Tier 1 for-profit entities. The financial statements also comply with International Financial Reporting Standards (IFRS).

3. Basis of preparation

Measurement base

The financial statements have been prepared on a historical cost basis modified by the revaluation of certain assets and liabilities.

The financial statements are prepared on an accrual basis.

Functional and presentation currency

The financial statements are presented in New Zealand dollars rounded to the nearest thousand. unless separately identified. The functional currency of LGFA is New Zealand dollars.

Foreign currency conversions

Transactions denominated in foreign currency are translated into New Zealand dollars using exchange rates applied on the trade date of the transaction.

Changes in accounting policies

LGFA does not consider any standards or interpretations on issue but not yet effective to have a significant impact on its financial statements.

Financial instruments

Financial assets

Financial assets, other than derivatives, are recognised initially at fair value plus transaction costs and subsequently measured at amortised cost using the effective interest rate method.

Cash and cash equivalents include cash on hand; cash in transit and bank accounts and deposits with an original maturity of no more than three months

Purchases and sales of all financial assets are accounted for at trade date.

At each balance date, an expected credit loss assessment is performed for all financial assets and is calculated as either:

- Credit losses that may arise from default events that are possible within the next 12 months, where no significant increase in credit risk has arisen since acquisition of the asset, or
- · Credit losses that may arise from default events that are possible over the expected life of the financial asset, where a significant increase in credit risk has arisen since acquisition of the asset.

Impairment losses on financial assets will ordinarily be recognised on initial recognition as a 12-month expected loss allowance and move to a lifetime expected loss allowance if there is a significant deterioration in credit risk since acquisition.

Financial liabilities

Financial liabilities, other than derivatives, are recognised initially at fair value less transaction costs and subsequently measured at amortised cost using the effective interest rate method.

Derivatives

Derivative financial instruments are recognised both initially and subsequently at fair value. They are reported as either assets or liabilities depending on whether the derivative is in a net gain or net loss position respectively.

Fair value hedge

Where a derivative qualifies as a hedge of the exposure to changes in fair value of an asset or liability (fair value hedge) any gain or loss on the derivative is recognised in profit and loss together with any changes in the fair value of the hedged asset or liability.

The carrying amount of the hedged item is adjusted by the fair value gain or loss on the hedged item in respect of the risk being hedged. Effective parts of the hedge are recognised in the same area of profit and loss as the hedged item.

Other assets

Property, plant and equipment

Items of property, plant and equipment are initially recorded at cost.

Depreciation is charged on a straight-line basis at rates calculated to allocate the cost or valuation of an item of property, plant and equipment, less any estimated residual value, over its remaining useful life.

Intangible assets

Intangible assets comprise software and project costs incurred for the implementation of the treasury management system. Capitalised computer software costs are amortised on a straight-line basis over the estimated useful life of the software (three to seven years). Costs associated with maintaining computer software are recognised as expenses.

Other liabilities

Employee entitlements

Employee entitlements to salaries and wages, annual leave and other similar benefits are recognised in the profit and loss when they accrue to employees.

Revenue

Interest income

Interest income is accrued using the effective interest rate method.

The effective interest rate exactly discounts estimated future cash receipts through the expected life of the financial asset to that asset's net carrying amount. The method applies this rate to the principal outstanding to determine interest income each period.

Expenses

Expenses are recognised in the period to which they relate.

Interest expense

Interest expense is accrued using the effective interest rate method.

The effective interest rate exactly discounts estimated future cash payments through the expected life of the financial liability to that liability's net carrying amount. The method applies this rate to the principal outstanding to determine interest expense each period.

Income tax

LGFA is exempt from income tax under Section 14 of the Local Government Borrowing Act 2011.

Goods and services tax

All items in the financial statements are presented exclusive of goods and service tax (GST), except for receivables and payables, which are presented on a GST-inclusive basis. Where GST is not recoverable as input tax, then it is recognised as part of the related asset or expense.

The net amount of GST recoverable from. or payable to, the IRD is included as part of receivables or payables in the statement of financial position.

The net GST paid to, or received from the IRD, including the GST relating to investing and financing activities, is classified as a net operating cash flow in the statement of cash flows.

Commitments and contingencies are disclosed exclusive of GST.

Segment reporting

LGFA operates in one segment being funding of participating borrowers in New Zealand.

Judgements and estimations

The preparation of these financial statements requires judgements, estimates and assumptions that affect the application of policies and reported amounts. For example, the fair value of financial instruments depends critically on judgements regarding future cash flows, including inflation assumptions and the risk-free discount rate.

The estimates and associated assumptions are based on historical experience and various other factors that are believed to be reasonable under the circumstances. Actual results may differ from these estimates and these estimates and underlying assumptions are reviewed on an ongoing basis. Where these judgements significantly affect the amounts recognised in the financial statements they are described in the following notes.

The financial statements as at 30 June 2021 include estimates and judgements of the potential impact of COVID-19 and the Three

Waters Reform Programme on LGFA's financial position and performance. Whilst there has been no material impact on the estimates and judgements at the date these financial statements are authorised, it is noted that there is significant uncertainty with regards to the medium and long-term effects of COVID-19, as well as the outcome of Three Waters Reform Programme on the local government sector.

Revenue and expenditure

4. Net interest income

For the year ended ended 30 June in \$000s	2021	2020
Interest income		
Cash and cash equivalents	922	394
Marketable securities	4,181	4,462
Deposits	6,080	6,341
Derivatives	212,759	152,621
Loans	153,280	206,402
Fair value hedge ineffectiveness	-	-
Total interest income	377,222	370,220
Interest expense		
Bills	2,100	6,632
Bond repurchase transactions	398	590
Lease liability	13	22
Bonds	353,005	341,783
Borrower notes	2,168	2,914
Total interest expense	357,685	351,941
Net interest income	19,537	18,279

5. Other operating income

As at 30 June 2021, LGFA had committed to provide credit standby facilities totalling \$515 million to selected councils. As at balance date, there were no drawdowns outstanding under the facilities.

For the year ended 30 June in \$000s	2021	2020
Standby facilities fee income	184	-
Total other operating income	184	-

6. Operating expenses

For the year ended 30 June in \$000s	2021	2020
Issuance and on-lending expenses		
Approved issuer levy ¹	1,055	1,396
Rating agency fees	633	609
NZDM facility fee	567	650
Legal fees - issuance	477	499
NZX	637	559
Trustee fees	100	100
Regulatory, registry, other fees	207	157
	3,676	3,971
Other operating expenses		
Information technology	725	689
Consultants	152	127
Directors fees	399	399
Insurance	85	78
Legal fees	185	139
Other expenses	355	354
Auditors' remuneration		
Statutory audit	108	103
Advisory services	-	-
Personnel	2,030	1,798
	4,038	3,685
Total operating expenses	7,714	7,656

^{1.} The amount of Approved Issuer Levy is a function of the number of the offshore holders of certain LGFA bond maturities.

Financial instruments

7. Financial instruments accounting policy

Financial instruments are recognised in the statement of financial position at amortised cost.

Fair values of financial instruments not recognised in the statement of financial position at fair value are determined for note disclosure as follows:

Cash and bank, trade and other receivables, trade and other payables

The carrying value of cash and bank, trade and other receivables, trade and other payables approximate their fair value as they are shortterm instruments.

Marketable securities and bonds

The fair value of bonds and marketable securities are determined using the quoted price for the instrument.

Deposits

The fair value for deposits is determined using a discounted cash flow analysis. The interest rates used to discount the estimated cash flows are based on current market interest rates.

Loans

The fair value of loans is determined using a discounted cash flow analysis. The interest rates used to discount the estimated cash flows are based on LGFA bond yields at the reporting date plus an appropriate credit spread to reflect the counterparty's credit risk.

Leases

The lease liability is recognised at the present value of the remaining lease payments, discounted using LGFA's incremental borrowing rate, with the corresponding right-of-use asset recognised as an equal amount.

Borrower notes

The fair value of borrower notes is determined using a discounted cash flow analysis. The interest rates used to discount the estimated cash flows are based on LGFA bond yields at the reporting date.

Fair value of financial assets and financial liabilities

The following table shows the fair value of financial assets and financial liabilities, together with the carrying amounts shown in the statement of financial position.

As at 30 June 2021 in \$000s	Financial liabilities at amortised cost	Financial assets at amortised cost	Financial assets measured at fair value in accordance with NZ IFRS 9	Fair value
Financial assets				
Cash and bank balances	-	391,835	-	391,835
Trade and other receivables	-	43,587	-	43,587
Marketable securities	-	768,453	-	777,789
Deposits	-	654,961	-	655,891
Derivatives	-	-	559,635	559,635
Loans	-	12,065,668	-	12,427,742
	-	13,924,504	559,635	14,856,478
Financial liabilities				
Payables and provisions	40,900	-	-	40,900
Bills	609,624	-	-	609,632
Bond repurchases	110,220	-	-	110,220
Derivatives	-	-	187,098	187,098
Bonds	13,217,759	-	-	13,469,218
Borrower notes	224,281	-	-	227,336
	14,202,785	-	187,098	14,644,404

As at 30 June 2020 in \$000s	Financial liabilities at amortised cost	Financial assets at amortised cost	Financial assets measured at fair value in accordance with NZ IFRS 9	Fair value
Financial assets				
Cash and bank balances	-	165,826	-	165,826
Trade and other receivables	-	-	-	-
Marketable securities	-	589,124	-	591,617
Deposits	-	499,824	-	501,625
Derivatives	-	-	1,018,775	1,018,775
Loans to local government	-	10,899,756	-	12,713,917
	-	12,154,529	1,018,775	14,991,758
Financial liabilities				
Payables and provisions	705	-	-	705
Bills	647,021	-	-	647,235
Bond repurchases	202,755	-	-	202,879
Derivatives	-	-	19,075	19,075
Bonds	12,038,468	-	-	12,196,826
Borrower notes	182,272	-	-	186,725
	13,071,221	-	19,075	13,253,445

8. Derivative financial instruments

Derivative financial instruments are the only instruments recognised in the statement of financial position at fair value.

Derivative financial instruments are valued under level 2 of the following hierarchy.

Level 1 - Quoted market prices: Fair value based on quoted prices in active markets for identical assets or liabilities.

Level 2 - Valuation techniques using observable market inputs: Fair value based on a valuation technique using other than quoted prices included within Level 1 that are observable for the asset or liability, either directly (as prices) or indirectly (derived from prices).

Level 3 - Valuation techniques using significant non-observable market inputs: Fair value based on a valuation technique using inputs for the asset or liability that are not based on observable market data (unobservable inputs).

The fair value of derivative financial instruments is determined using a discounted cash flow analysis. Interest rates represent the most significant assumption used in valuing derivative financial instruments. The interest rates used to discount estimated cash flows are based on the New Zealand dollar swap curves at the reporting date.

9. Hedge accounting

LGFA is exposed to interest rate risk from fixed rate borrowing and variable rate lending to councils. LGFA uses interest rate swaps to manage this interest rate risk. For hedge accounting purposes, LGFA has designated these swaps in fair value relationships to its fixed rate borrowings, loans and marketable securities.

The following table shows the gain or loss on the hedging instrument and the hedged item attributable to the hedged risk for fair value hedge relationships.

As at 30 June in \$000s	2021 Gain/(loss)	2020 Gain/(loss)
Hedging instruments – interest rate swaps	(680,122)	319,032
Hedged items attributable to the hedged risk	680,122	(319,032)
Ineffectiveness recognised in profit or loss from fair value hedges	-	-

The gains or losses on the hedging instrument (interest rate swaps) and the hedged item (bonds, loans or marketable securities) are mapped to the same fair value account. For this reason, the statement of comprehensive income will only report any ineffectiveness arising from the fair value hedge.

10. Offsetting

NZ IAS 32: Financial Instruments Presentation allows financial assets and liabilities to be offset only when there is a current legally enforceable right to set off the amounts and there is an intention either to settle on a net basis, or to realise the asset and settle the liability simultaneously.

LGFA does not offset any amounts.

The following table shows the amounts subject to an enforceable master netting arrangement or similar agreement that are not offset in the statement of financial position.

As at 30 June 2021 in \$000s	Derivative assets	Derivative liabilities
Gross amounts	559,635	187,098
Amounts offset	-	-
Carrying amounts	559,635	187,098
Amounts that don't qualify for offsetting	-	-
Financial assets & liabilities	(187,098)	(187,098)
Collateral	-	-
Net amount	372,536	-

As at 30 June 2020 in \$000s	Derivative assets	Derivative liabilities
Gross amounts	1,018,775	19,075
Amounts offset	-	
Carrying amounts	1,018,775	19,075
Amounts that don't qualify for offsetting	-	
Financial assets & liabilities	(19,075)	(19,075)
Collateral	-	-
Net amount	999,700	-

11. Receivables

As at 30 June in \$000s	2021	2020
Unsettled bond repurchases	42,578	-
Unsettled borrower notes	1,000	-
Trade debtors	9	-
Total receivables	43,587	-

12 Loans

As at 30 June in \$000s	2021		2020		
	Short-term	Loans	Short-term	Loans	
	loans		loans		
Ashburton District Council	10,011	60,723	10,001	32,279	
Auckland Council	-	3,303,915	-	2,766,155	
Bay of Plenty Regional Council	25,428	155,995	-	192,077	
Buller District Council	-	20,005	-	20,005	
Canterbury Regional Council	4,003	59,133	6,002	48,129	
Central Hawkes Bay District Council	-	20,107	-	20,107	
Christchurch City Council	14,533	1,951,017	25,094	1,904,271	
Clutha District Council	2,004	16,042	2,003	7,030	
Far North District Council	-	51,702	10,001	46,686	
Gisborne District Council	-	68,774	-	58,754	
Gore District Council	6,011	26,563	6,004	16,538	
Greater Wellington Regional Council	-	450,945	-	425,877	
Grey District Council	3,995	21,642	3,967	15,196	
Hamilton City Council	-	481,019	-	481,064	
Hastings District Council	-	205,357	-	150,335	
Hauraki District Council	-	44,101	-	44,102	
Hawkes Bay Regional Council	-	18,868	-	2,507	
Horizons Regional Council	11,991	37,194	6,987	37,199	
Horowhenua District Council	16,000	92,178	16,003	90,618	
Hurunui District Council	8,002	30,062	8,005	30,065	
Hutt City Council	-	201,225	-	216,523	
Invercargill City Council	-	68,666	25,013	65,165	
Kaikoura District Council	-	5,014	4,007	3,008	
Kaipara District Council	-	44,088	-	44,089	
Kapiti Coast District Council	-	230,366	-	210,353	
Manawatu District Council	11,522	72,681	11,519	65,669	
Marlborough District Council	30,226	73,136	27,224	73,157	
Masterton District Council	-	48,609	-	51,215	
Matamata-Piako District Council	-	26,567	-	26,561	
Nelson City Council	-	90,146	-	75,118	
New Plymouth District Council	-	169,999	-	139,939	
Northland Regional Council	-	14,147	-	9,729	
Opotiki District Council	-	8,600	-	8,620	
Otorohanga District Council	-	-	-	3,035	

12 Loans (cont)

at 30 June in \$000s 2021			2020		
	Short-term loans	Loans	Short-term loans	Loans	
Palmerston North City Council	-	152,314	-	137,267	
Porirua City Council	-	141,794	-	131,787	
Queenstown Lakes District Council	25,030	130,333	20,027	95,525	
Rangitikei District Council	-	3,020	-	3,020	
Rotorua District Council	12,823	215,034	22,855	195,105	
Ruapehu District Council	8,005	21,474	8,005	17,061	
Selwyn District Council	-	60,129	-	35,092	
South Taranaki District Council	-	95,210	-	101,232	
South Waikato District Council	8,987	15,030	-	-	
South Wairarapa District Council	-	24,520	-	22,018	
Stratford District Council	-	22,271	-	15,571	
Taranaki Regional Council	4,999	-	3,992	-	
Tararua District Council	-	44,100	2,006	33,080	
Tasman District Council	27,037	152,035	31,143	177,039	
Taupo District Council	-	125,177	-	115,177	
Tauranga City Council	-	516,688	-	526,768	
Thames-Coromandel District Council	-	61,145	-	61,147	
Timaru District Council	22,529	117,181	22,577	67,203	
Upper Hutt City Council	-	65,153	2,993	46,108	
Waikato District Council	-	80,189	-	95,222	
Waikato Regional Council	-	32,082	-	32,085	
Waimakariri District Council	-	170,506	-	160,550	
Waipa District Council	8,000	90,123	13,503	40,053	
Wairoa District Council	-	8,041	-	9,045	
Waitaki District Council	2,498	12,523	-	-	
Waitomo District Council	4,003	30,045	7,022	30,044	
Wellington City Council	-	792,505	-	635,684	
West Coast Regional Council	2,001	6,610	2,001	6,610	
Western Bay Of Plenty District Council	-	70,154	-	90,212	
Westland District Council	-	21,858	-	19,652	
Whakatane District Council	-	77,203	-	67,178	
Whanganui District Council	7,507	94,289	7,510	94,290	
Whangarei District Council	9,993	162,296	9,992	142,301	
Fair value hedge adjustment	-	(1,091)	-	-	
	287,140	11,778,528	315,456	10,584,299	

13. Other assets

As at 30 June in \$000s	2021	2020
Intangible assets ¹	154	306
Right-of-use lease asset	190	113
Total other assets	345	419

^{1.} Intangible assets comprise acquired and internally developed software costs incurred on the implementation of LGFA's treasury management system.

14 Payables and provisions

As at 30 June in \$000s	2021	2020
Unsettled loans	40,000	-
Trade creditors	658	561
Credit provision	193	132
Other provisions	49	13
Total payables and provisions	40,900	705

15. Bills

As at 30 June 2021 in \$000's	Face value	Unamortised premium	Accrued interest	Total
7 July 2021	20,000	(1)	-	19,999
15 July 2021	110,000	(13)	-	109,987
5 August 2021	25,000	(8)	-	24,992
11 August 2021	80,000	(29)	-	79,971
10 September 2021	75,000	(46)	-	74,954
17 September 2021	150,000	(95)	-	149,905
6 October 2021	20,000	(20)	-	19,980
14 October 2021	55,000	(57)	-	54,943
10 November 2021	50,000	(73)	-	49,927
8 December 2021	25,000	(34)	-	24,966
	610,000	(376)	-	609,624

As at 30 June 2020 in \$000's	Face value	Unamortised premium	Accrued interest	Total
8 July 2020	110,000	(21)	-	109,979
17 July 2020	58,500	(31)	-	58,469
22 July 2020	12,000	(9)	-	11,991
6 August 2020	225,000	(102)	-	224,898
12 August 2020	75,000	(79)	-	74,921
9 September 2020	50,000	(59)	-	49,941
7 October 2020	17,000	(36)	-	16,964
11 November 2020	50,000	(63)	-	49,937
9 December 2020	25,000	(37)	-	24,963
15 December 2020	25,000	(43)	-	24,957
	647,500	(479)	-	647,021

16. Treasury stock and bond repurchases

Periodically, LGFA subscribes for LGFA bonds as part of its tender process and holds these bonds as treasury stock. LGFA bonds held by LGFA as treasury stock are derecognised at the time of issue and no liability is recognised in the statement of financial position. As at 30 June 2021, \$1,000 million of LFGA bonds had been subscribed as treasury stock.

LGFA makes these treasury stock bonds available to banks authorised as its tender counterparties to borrow under short-term repurchase transactions. The objective of the bond lending facility is to assist with improving secondary market liquidity in LGFA bonds. Bonds lent to counterparties are disclosed as a separate stock lending liability on the face of the statement of financial position.

As at 30 June 2021, bond repurchase transactions comprised:

As at 30 June in \$000s	2021	2020
15 May 2021	-	25,970
14 April 2022	-	25,196
15 April 2023	32,887	27,670
15 April 2024	-	25,139
15 April 2025	-	22,135
15 April 2026	-	-
15 April 2027	-	31,145
20 April 2029	33,810	22,899
14 April 2033	38,957	22,600
15 April 2037	4,566	-
	110,220	202,755

17. Bonds

Bonds on issue do not include \$1,000 million face value of issued LGFA bonds subscribed by LGFA and held as treasury stock. Refer Note 16: Treasury stock and bond repurchase transactions.

As at 30 June 2021 in \$000's	Face Value	Unamortised premium	Accrued interest	Fair value hedge adjustment	Total
Fixed interest bonds					
14 April 2022	1,605,000	15,527	9,406		
15 April 2023	1,660,000	46,296	19,208		
15 April 2024	1,528,000	17,466	7,233		
15 April 2025	1,469,000	(20,190)	8,499		
15 April 2026	1,240,000	6,911	3,913		
15 April 2027	1,486,000	82,140	14,068		
20 April 2029	1,172,000	(10,512)	3,458		
15 May 2031	650,000	(4,966)	1,868		
14 April 2033	1,170,000	37,817	8,727		
15 April 2037	700,000	(8,443)	2,945		
Total fixed interest	12,680,000	162,045	79,326	166,138	13,087,509
Floating rate notes					
14 October 2022	130,000	(33)	283	-	130,250
Total	12,810,000	162,012	79,610	166,138	13,217,759
As at 30 June 2020 in \$000's	Face Value	Unamortised premium	Accrued interest	Fair value hedge adjustment	Total
Fixed interest bonds					
15 May 2021	1,450,000	19,259	11,111		
14 April 2022	1,155,000	16,630	6,769		
15 April 2023	1,550,000	55,449	17,935		
15 April 2024	1,248,000	6,717	5,908		
15 April 2025	1,409,000	(31,014)	8,152		
15 April 2026	1,000,000	763	3,156		
15 April 2027	1,326,000	56,918	12,554		
20 April 2029	692,000	(14,904)	2,042		
14 April 2033	1,030,000	8,706	7,683		
Total fixed interest	10,860,000	118,524	75,309	854,268	11,908,100
Floating rate notes					
14 October 2022	130,000	(58)	426	-	130,368

18. Borrower notes

Borrower notes are subordinated debt instruments which are required to be held by each local authority that borrows from LGFA in an amount equal to a fixed percentage of the aggregate borrowings by that local authority. The fixed percentage is 2.5% for loans issued from 1 July 2020. Prior to this date, the fixed percentage was 1.6%.

LGFA may convert borrower notes into redeemable shares if it has made calls for all unpaid capital to be paid in full and the LGFA Board determines it is still at risk of imminent default.

19. Other liabilities

As at 30 June in \$000s	Year ended 2021	Year ended 2020
Lease liability	190	113
Accruals	349	340
Total receivables	539	453

20. Operating leases

As at 30 June in \$000s	2021	2020
Less than one year	111	70
Between one and five years	79	43
Total non-cancellable operating leases	190	113

Risk management

21. Financial risk management

The Board of Directors has overall responsibility for carrying out the business of LGFA in accordance with risk management policies, including those relating to investing, lending, borrowing and treasury activities. The use of financial instruments exposes LGFA to financial risks, the most significant being market risk, credit risk, and liquidity risk.

22. Market risk

Market risk is the risk that changes in market prices will affect LGFA's income or value of financial instruments. The most significant market risk which LGFA is exposed to is interest rate risk. LGFA has no significant exposure to foreign exchange risk.

23. Interest rate risk

Interest rate risk is the risk that future cash flows or the fair value of financial instruments will decrease because of a change in market interest rates. LGFA is exposed to interest rate risk through its interest-bearing financial assets and liabilities. Interest rate risk is managed using Value at Risk (VaR) and Partial Differential Hedge (PDH) limits

to mitigate the potential change in value of the balance sheet due to changes in interest rates. PDH risk measures the sensitivity of a portfolio to a one basis point change in underlying interest rates, whereas VaR measures the expected loss for a given period with a given confidence.

The table below indicates the earliest period in which the interest-bearing financial instruments reprice.

As at 30 June 2021 in \$000s	Face value	Less than 6 months	6 months - 1 year	1-2 years	2-5 years	Over 5 years
Financial assets						
Cash and bank Balances	391,835	391,835	-	-	-	-
Marketable securities	765,762	317,070	50,272	182,261	216,159	-
Deposits	654,331	509,331	145,000	-	-	-
Loans	11,999,282	10,252,377	138,782	252,500	606,100	749,523
Financial liabilities						
Bills	(610,000)	(610,000)	-	-	-	-
Bond repurchases	(67,640)	(67,640)	-	-	-	-
Derivatives	-	(10,924,750)	1,448,000	1,463,750	3,486,000	4,527,000
Bonds	(12,810,000)	(130,000)	(1,605,000)	(1,660,000)	(4,237,000)	(5,178,000)
Borrower notes	(212,750)	(180,164)	(1,982)	(4,406)	(11,382)	(14,815)
Total	110,820	(441,941)	175,071	234,105	59,877	83,708
As at 30 June 2021 in \$000s	Face value	Less than 6 months	6 months - 1 year	1-2 years	2-5 years	Over 5 years
As at 30 June 2021 in \$000s Financial assets				1-2 years	2-5 years	
				1-2 years	2-5 years	
Financial assets	value	6 months		1-2 years - 18,214	2-5 years - 109,423	
Financial assets Cash and bank Balances	165,826	6 months	- 1 year -		-	
Financial assets Cash and bank Balances Marketable securities	165,826 576,298	6 months 165,826 335,758	- 1 year - 112,903		-	
Financial assets Cash and bank Balances Marketable securities Deposits	165,826 576,298 497,980	165,826 335,758 397,980	- 1 year - 112,903 100,000	- 18,214 -	109,423	years
Financial assets Cash and bank Balances Marketable securities Deposits Loans	165,826 576,298 497,980	165,826 335,758 397,980	- 1 year - 112,903 100,000	- 18,214 -	109,423	years
Financial assets Cash and bank Balances Marketable securities Deposits Loans Financial liabilities	165,826 576,298 497,980 10,868,876	6 months 165,826 335,758 397,980 9,118,964	- 1 year - 112,903 100,000	- 18,214 -	109,423	years
Financial assets Cash and bank Balances Marketable securities Deposits Loans Financial liabilities Bills	165,826 576,298 497,980 10,868,876	165,826 335,758 397,980 9,118,964 (647,500)	- 1 year - 112,903 100,000	- 18,214 -	109,423	years
Financial assets Cash and bank Balances Marketable securities Deposits Loans Financial liabilities Bills Bond repurchases	165,826 576,298 497,980 10,868,876	165,826 335,758 397,980 9,118,964 (647,500) (202,478)	- 1 year - 112,903 100,000 529,990	- 18,214 - 153,300	- 109,423 - 532,200	- - - 534,423
Financial assets Cash and bank Balances Marketable securities Deposits Loans Financial liabilities Bills Bond repurchases Derivatives	165,826 576,298 497,980 10,868,876 (647,500) (202,478)	165,826 335,758 397,980 9,118,964 (647,500) (202,478) (9,347,750)	- 1 year - 112,903 100,000 529,990 1,014,500	- 18,214 - 153,300 - - - 1,065,000	- 109,423 - 532,200 - - - 3,735,250	years 534,423 3,533,000

Interest rate sensitivity

Changes in interest rates impact the fair value of fixed rate assets and liabilities, cash flows on floating rate assets and liabilities, and the fair value and cash flows of interest rate swaps. A change of 100 basis points in interest rates at the reporting date would have increased/(decreased) profit or loss and equity by the amounts shown in the following table. This analysis assumes that all other variables remain constant.

For the period ending 30 June in \$000s	202	21	202	0
	100 bps increase \$000s	100 bps decrease \$000s	100 bps increase \$000s	100 bps decrease \$000s
Fair value sensitivity analysis				
Fixed rate assets	-	-	-	-
Fixed rate liabilities	558,172	(571,857)	484,492	(493,186)
Derivative financial instruments	(557,130)	570,782	(483,279)	491,932
	1,042	(1,075)	1,213	(1,254)
Cash flow sensitivity analysis				
Variable rate assets	100,661	(100,661)	89,636	(89,636)
Variable rate liabilities	(3,093)	3,093	(2,712)	2,712
Derivative financial instruments	(105,568)	105,568	(93,608)	93,608
	(7,999)	7,999	(6,684)	6,684

24. Credit risk

Credit risk is the risk of financial loss if a counterparty to a financial instrument fails to meet its contractual obligations. LGFA is exposed to credit risk through its lending and investing activities.

Credit risk associated with lending activities is managed by requiring local authorities that borrow from LGFA to meet specific credit lending criteria and to provide security against the borrowing. The LGFA's credit risk framework restricts credit exposures to specific counterparties.

Credit risk associated with investing activities, excluding on-lending, is managed by only investing with New Zealand Government or counterparties that meet a minimum credit rating of A (S&P Global Ratings equivalent). The LGFA's credit risk framework limits concentrations of credit risk for any single counterparty.

Exposure to credit risk

LGFA monitors the concentration of credit risk by the type of counterparty. The following table shows the carrying value and maximum exposure to credit risk at the reporting date, before taking account of collateral or other credit enhancements, for significant counterparty types.

As at 30 June 2021 in \$000s	NZ government agencies	NZ local authorities	NZ registered banks	Other counter- parties	Fair Value hedge adjustment	Total carrying value
Financial assets						
Cash and bank balances	388,960	-	2,875	-	-	391,836
Trade and other receivables	-	1,000	42,578	9	-	43,587
Marketable securities	-	14,006	159,250	602,115	(6,917)	768,453
Deposits	-	-	524,839	130,122	-	654,961
Derivatives	372,536	-	-	-	-	372,536
Loans	-	12,066,760	-	-	(1,091)	12,065,668
	761,497	12,081,765	729,542	732,246	(8,008)	14,297,042
As at 30 June 2020 in \$000s	NZ government agencies	NZ local authorities	NZ registered banks	Other counter- parties	Fair Value hedge adjustment	Total carrying value
Financial assets						
Cash and bank balances	165,070	-	756	-	-	165,825
Trade and other receivables	-	-	-	-	-	-
Marketable securities	123,615	52,181	89,868	323,460	-	589,124
Deposits	-	-	459,783	40,041	-	499,824
Derivatives	999,700	-	-	-	-	999,700
Loans	-	10,899,756	-	-	-	10,899,756
	1,288,385	10,951,937	550,406	363,501	-	13,154,229

Collateral and credit enhancements

LGFA holds collateral against borrowings from local authorities in the form of debenture securities and guarantees.

Credit quality of financial assets

All financial assets are neither past due nor impaired. The carrying value of the financial assets is expected to be recoverable.

25. Liquidity risk

Liquidity risk is the risk that LGFA will encounter difficulty in meeting the obligations of its financial liabilities. LGFA manages liquidity risk by holding cash and a portfolio of liquid assets to meet

obligations when they fall due. LGFA is required by policy to maintain sufficient liquidity (comprising a committed liquidity facility and holdings of cash and liquid investments) to meet all operating and funding commitments over a rolling 12-month period.

The Treasury (New Zealand Debt Management) provides a committed liquidity facility that LGFA can draw upon to meet any exceptional and temporary liquidity shortfall. As at 30 June 2021, the undrawn committed liquidity facility was \$500 million (2020: \$700 million). The facility is due to expire in December 2031.

26. Contractual cash flows of financial instruments.

The following table shows the contractual cash flows associated with financial assets and liabilities.

As at 30 June 2021 in \$000s	On demand	Up to 3 months	3 months to 1 year	1 year to 5 years	More than 5 years	Total contractual cash flows	Total carrying value
Financial assets							
Cash and bank balances	391,835	-	-	-	-	391,835	391,835
Trade and other receivables	43,587	-	-	-	-	43,587	43,587
Marketable securities	-	157,779	119,844	515,213	-	792,836	768,453
Deposits	-	249,627	407,175	-	-	656,802	654,961
Loans	-	194,635	1,675,752	6,285,605	4,573,829	12,729,822	12,065,668
Financial liabilities							
Payables and provisions	40,900	_	-	_	-	40,900	40,900
Bills	-	(460,000)	(150,000)	-		(610,000)	(609,624)
Bond repurchases	-	(110,222)	-	-	-	(110,222)	(110,220)
Bonds	-	(331)	(1,988,835)	(6,999,417)	(5,811,385)	(14,799,968)	(13,217,759)
Borrower notes	-	(782)	(23,588)	(112,839)	(97,506)	(234,715)	(224,281)
Derivatives	-	(23,311)	266,446	574,114	351,867	1,169,116	372,536
	476,322	7,395	306,794	262,676	(983,195)	69,992	176,056
As at 30 June 2020 in \$000s	On	Up to 3	3 months	1 year to	More than 5	Total contractual	Total carrying
	On demand	Up to 3 months	3 months to 1 year	1 year to 5 years			
				_	than 5	contractual	carrying
in \$000s				_	than 5	contractual	carrying
in \$000s Financial assets	demand			_	than 5	contractual cash flows	carrying value
in \$000s Financial assets Cash and bank balances Trade and other	demand			_	than 5	contractual cash flows	carrying value
in \$000s Financial assets Cash and bank balances Trade and other receivables	demand	months -	to 1 year	5 years	than 5	contractual cash flows 165,826	carrying value
in \$000s Financial assets Cash and bank balances Trade and other receivables Marketable securities	165,826 -	- 194,160	- 222,916	5 years	than 5	165,826 - 593,029	165,826 - 589,124
in \$000s Financial assets Cash and bank balances Trade and other receivables Marketable securities Deposits	165,826 -	- - 194,160 289,288	- 222,916 212,759	5 years 175,954	than 5 years	165,826 - 593,029 502,048	165,826 - 589,124 499,824
in \$000s Financial assets Cash and bank balances Trade and other receivables Marketable securities Deposits Loans	165,826 -	- - 194,160 289,288	- 222,916 212,759	5 years 175,954	than 5 years	165,826 - 593,029 502,048	165,826 - 589,124 499,824
in \$000s Financial assets Cash and bank balances Trade and other receivables Marketable securities Deposits Loans Financial liabilities	165,826 - - -	- - 194,160 289,288	- 222,916 212,759	5 years 175,954	than 5 years	165,826 - 593,029 502,048 11,530,065	165,826 - 589,124 499,824 10,899,756
in \$000s Financial assets Cash and bank balances Trade and other receivables Marketable securities Deposits Loans Financial liabilities Payables and provisions	165,826 (705)	194,160 289,288 224,293	- 222,916 212,759 1,902,829	5 years 175,954	than 5 years	contractual cash flows 165,826 - 593,029 502,048 11,530,065 (705)	165,826 589,124 499,824 10,899,756 (705)
in \$000s Financial assets Cash and bank balances Trade and other receivables Marketable securities Deposits Loans Financial liabilities Payables and provisions Bills	165,826 (705)	months 194,160 289,288 224,293 - (530,500)	1,902,829 - (117,000)	5 years 175,954	than 5 years	contractual cash flows 165,826 - 593,029 502,048 11,530,065 (705) (647,500)	165,826 - 589,124 499,824 10,899,756 (705) (647,021)
Financial assets Cash and bank balances Trade and other receivables Marketable securities Deposits Loans Financial liabilities Payables and provisions Bills Bond repurchases	165,826 (705)	months 194,160 289,288 224,293 - (530,500) (102,752)	- 222,916 212,759 1,902,829 - (117,000) (100,276)	5 years 175,954 - 6,047,790	than 5 years	contractual cash flows 165,826 - 593,029 502,048 11,530,065 (705) (647,500) (203,028)	carrying value 165,826 - 589,124 499,824 10,899,756 (705) (647,021) (202,755)
in \$000s Financial assets Cash and bank balances Trade and other receivables Marketable securities Deposits Loans Financial liabilities Payables and provisions Bills Bond repurchases Bonds	165,826 (705)	months 194,160 289,288 224,293 - (530,500) (102,752) (483)	- (117,000) (100,276) (1,843,131)	5 years 175,954 - 6,047,790 (6,420,275)	than 5 years 3,355,153	contractual cash flows 165,826 - 593,029 502,048 11,530,065 (705) (647,500) (203,028) (12,776,150)	165,826 589,124 499,824 10,899,756 (705) (647,021) (202,755) (12,038,468)

Capital and dividends

27. Share capital

As at 30 June 2021, LGFA had 45 million ordinary shares on issue, 20 million of which remain uncalled. All ordinary shares rank equally with one vote attached to each ordinary share. Ordinary shares have a face value of \$1 per share.

28. Shareholder information

Registered holders of equity securities as at 30 June	2021		2020	
New Zealand Government	5,000,000	11.1%	5,000,000	11.1%
Auckland Council	3,731,960	8.3%	3,731,960	8.3%
Christchurch City Council	3,731,960	8.3%	3,731,960	8.3%
Hamilton City Council	3,731,960	8.3%	3,731,960	8.3%
Bay of Plenty Regional Council	3,731,958	8.3%	3,731,958	8.3%
Greater Wellington Regional Council	3,731,958	8.3%	3,731,958	8.3%
Tasman District Council	3,731,958	8.3%	3,731,958	8.3%
Tauranga City Council	3,731,958	8.3%	3,731,958	8.3%
Wellington City Council	3,731,958	8.3%	3,731,958	8.3%
Western Bay of Plenty District Council	3,731,958	8.3%	3,731,958	8.3%
Whangarei District Council	1,492,784	3.3%	1,492,784	3.3%
Hastings District Council	746,392	1.7%	746,392	1.7%
Marlborough District Council	400,000	0.9%	400,000	0.9%
Selwyn District Council	373,196	0.8%	373,196	0.8%
Gisborne District Council	200,000	0.4%	200,000	0.4%
Hauraki District Council	200,000	0.4%	200,000	0.4%
Horowhenua District Council	200,000	0.4%	200,000	0.4%
Hutt City Council	200,000	0.4%	200,000	0.4%
Kapiti Coast District Council	200,000	0.4%	200,000	0.4%
Manawatu District Council	200,000	0.4%	200,000	0.4%
Masterton District Council	200,000	0.4%	200,000	0.4%
New Plymouth District Council	200,000	0.4%	200,000	0.4%
Otorohanga District Council	200,000	0.4%	200,000	0.4%
Palmerston North District Council	200,000	0.4%	200,000	0.4%
South Taranaki District Council	200,000	0.4%	200,000	0.4%
Taupo District Council	200,000	0.4%	200,000	0.4%
Thames-Coromandel District Council	200,000	0.4%	200,000	0.4%
Waimakariri District Council	200,000	0.4%	200,000	0.4%
Waipa District Council	200,000	0.4%	200,000	0.4%
Whakatane District Council	200,000	0.4%	200,000	0.4%
Whanganui District Council	200,000	0.4%	200,000	0.4%
	45,000,000	100%	45,000,000	100%

29. Capital management

LGFA's capital is equity, which comprises share capital and retained earnings. The objective of managing LGFA's equity is to ensure LGFA achieves its goals and objectives for which it has been established, whilst remaining a going concern.

30. Dividend

LGFA paid a dividend of \$878,500 on 4 September 2020, being \$0.03514 per paid up share (2019: \$1,285,000 on 6 September 2019, being \$0.0462 per paid up share).

Other Notes

31. Reconciliation of net profit to net cash flow from operating activities

For the year ended 30 June in \$000s	2021	2020
Net profit/(loss) for the period	12,007	10,623
Cash applied to loans	(1,127,002)	(1,556,511)
Non-cash adjustments		
Amortisation and depreciation	(2,347)	528
Working capital movements		
Net change in trade debtors and receivables	105	87
Net change in prepayments	(41)	(72)
Net change in accruals	29	58
Net Cash From Operating Activities	(1,117,249)	(1,545,287)

32. Capital commitments

As at 30 June 2021, there are no capital commitments.

33. Contingencies

There are no contingent liabilities at balance date.

34. Related parties

Identity of related parties

LGFA is related to the local authorities set out in the Shareholder Information in note 28.

LGFA operates under an annual Statement of

Intent with the respective local authorities that sets out the intentions and expectations for LGFA's operations and lending to participating borrowers. Shareholding local authorities, and non-shareholder local authorities who borrow more than \$20 million, are required to enter into a guarantee when they join or participate in LGFA. The guarantee is in respect of the payment obligations of other guaranteeing local authorities to the LGFA (cross guarantee) and of the LGFA itself.

Related party transactions

LGFA was established for the purpose of raising funds from the market to lend to participating borrowers. The lending to individual councils is disclosed in note 12, and interest income recognised on this lending is shown in the statement of comprehensive income.

The purchase of LGFA borrower notes by participating borrowers Refer note 18.

As at 30 June 2021, Mike Timmer was a nonindependent director of LGFA and was also employed by Greater Wellington Regional Council (GWRC) as Treasurer. GWRC borrowed from LGFA during the financial year on the same terms and conditions as any other council borrower.

The Treasury (New Zealand Debt Management) provides LGFA with a committed credit facility and is LGFA's derivatives counterparty.

Key management personnel:

Salaries \$989,100 (2020: \$951,900)

Fees paid to directors are disclosed in operating expenses in Note 6.

35. Subsequent events

On 24 August 2021, the Directors of LGFA declared a dividend of \$856,500 (\$0.03426 per paid up share).

COVID-19 pandemic update. On 17 August 2021, New Zealand moved to Alert Level 4. LGFA has processes in place to manage the day-to-day impacts and the changing risk levels within each lockdown Alert Level. Management have considered the implications of COVID-19 on all aspects of our business and note there no events which require adjustment to or disclosure in these financial statements.

Subsequent to balance date, LGFA has issued \$485 million in bonds.



INDEPENDENT AUDITOR'S REPORT

TO THE READERS OF NEW ZEALAND LOCAL GOVERNMENT FUNDING AGENCY LIMITED'S FINANCIAL STATEMENTS AND PERFORMANCE INFORMATION FOR THE YEAR ENDED 30 JUNE 2021

The Auditor-General is the auditor of New Zealand Local Government Funding Agency Limited (the company). The Auditor-General has appointed me, Brent Manning, using the staff and resources of KPMG, to carry out the audit of the financial statements and performance information of the company on his behalf.

Opinion

We have audited:

- the financial statements of the company on pages 59 to 82, that comprise the statement of financial
 position as at 30 June 2021, the statement of comprehensive income, statement of changes in equity
 and statement of cash flows for the year ended on that date and the notes to the financial statements
 that include accounting policies and other explanatory information; and
- the performance information of the company on pages 10 to 15.

In our opinion:

- the financial statements of the company on pages 59 to 82:
 - o present fairly, in all material respects:
 - its financial position as at 30 June 2021; and
 - its financial performance and cash flows for the year then ended; and
- comply with generally accepted accounting practice in New Zealand in accordance with New Zealand
 Equivalents to International Financial Reporting Standards (NZ IFRS) and International Financial
 Reporting Standards (IFRS); and
- the performance information of the company on pages 10 to 15 presents fairly, in all material respects, the company's actual performance compared against the performance targets and other measures by which performance was judged in relation to the company's objectives for the year ended 30 June 2021.

Our audit was completed on 30 August 2021. This is the date at which our opinion is expressed.

The basis for our opinion is explained below. In addition, we outline the responsibilities of the Board of Directors and our responsibilities relating to the financial statements and the performance information, we comment on other information, and we explain our independence.

Basis for our opinion

We carried out our audit in accordance with the Auditor-General's Auditing Standards, which incorporate the Professional and Ethical Standards and the International Standards on Auditing (New Zealand) issued by the New Zealand Auditing and Assurance Standards Board. Our responsibilities under those standards are further described in the Responsibilities of the auditor section of our report.

We have fulfilled our responsibilities in accordance with the Auditor-General's Auditing Standards.

We believe that the audit evidence we have obtained is sufficient and appropriate to provide a basis for our opinion.

Materiality

The scope of our audit was influenced by our application of materiality. Materiality helped us to determine the nature, timing and extent of our audit procedures and to evaluate the effect of misstatements, both individually and on the financial statements as a whole. The materiality for the financial statements as a whole was set at \$110 million determined with reference to a benchmark of company Total Assets. We chose the benchmark because, in our view, this is a key measure of the company's performance. In addition, we also assess whether other matters that come to our attention during the audit would in our judgement change or influence the decisions of a reasonably knowledgeable person ('qualitative' materiality).



Key Audit Matters

Key audit matters are those matters that, in our professional judgement, were of most significance in our audit of the financial statements in the current period. We summarise below those matters and our key audit procedures to address those matters in order that the readers as a body may better understand the process by which we arrived at our audit opinion. Our procedures were undertaken in the context of and solely for the purpose of our statutory audit opinion on the financial statements as a whole and we do not express discrete opinions on separate elements of the financial statements.

The key audit matter

How the matter was addressed in our audit

Existence and impairment of loans

Refer to Note 12 to the Financial Statements.

The loans LGFA has provided to local government make up over 83% of total assets. The loans are recognised at amortised cost and the nature of the counterparties is such that we do not consider these loans to be at high risk of significant misstatement. However, based on their materiality, and the judgement involved in assessing the credit worthiness of counterparties they are considered to be the area which had the greatest effect on our overall audit strategy and allocation of resources in planning and completing our audit.

Our audit procedures included:

- understanding the processes in place to assess borrowers and to record loan transactions. This included evaluating the control environment in place at LGFA.
- agreeing the 30 June 2021 loan balances to external confirmations received from NZ Clear.
- assessing the borrowers' compliance with financial covenants.

We did not identify any material differences in relation to the existence or impairment of loans.

Application of hedge accounting

Refer to Note 9 of the Financial Statements.

LGFA enters into derivatives (interest rate swaps) to manage interest rate risk related to issuing fixed rate bonds. Fair value hedge accounting is applied where specific requirements are met around documentation of the hedge relationship and the relationship is demonstrated as being an effective hedge. Hedge accounting is complex, particularly in the area of whether the requirements (both initial and ongoing) for its application are met. Should the requirements for hedge accounting not be met, LGFA could experience significant volatility in the Statement of Comprehensive Income from changes in the fair value of the derivatives.

Due to the size of the derivative positions and the complexity of hedge accounting we consider this to be a key audit matter.

Our audit procedures included:

- reviewing LGFA's accounting policies related to financial instruments.
- agreeing the terms of the derivatives to the confirmation provided by the derivative counterparty.
- using our treasury valuation specialists we independently recalculated the fair value of all of the derivatives recorded by LGFA.
- ensuring the hedge documentation supporting the application of hedge accounting was in accordance with NZ IFRS
 9 and the disclosures made in the financial statements were appropriate.
- determining that management's hedge effectiveness calculations were correctly performed using appropriate source information.

We did not identify any material differences in relation to the application of hedge accounting.

Responsibilities of the Board of Directors for the financial statements and the performance information

The Board of Directors is responsible on behalf of the company for preparing financial statements that are fairly presented and that comply with generally accepted accounting practice in New Zealand in accordance with NZ IFRS and IFRS. The Board of Directors is also responsible for preparing the performance information for the company.



The Board of Directors is responsible for such internal control as it determines is necessary to enable it to prepare financial statements and performance information that are free from material misstatement, whether due to fraud or error.

In preparing the financial statements and the performance information, the Board of Directors is responsible on behalf of the company for assessing the company's ability to continue as a going concern. The Board of Directors is also responsible for disclosing, as applicable, matters related to going concern and using the going concern basis of accounting, unless the Board of Directors intends to liquidate the company or to cease operations, or has no realistic alternative but to do so.

The Board of Directors' responsibilities arise from the Local Government Act 2002 and the Financial Markets Conduct Act 2013

Responsibilities of the auditor for the audit of the financial statements and the performance information

Our objectives are to obtain reasonable assurance about whether the financial statements and the performance information, as a whole are free from material misstatement, whether due to fraud or error, and to issue an auditor's report that includes our opinion.

Reasonable assurance is a high level of assurance, but is not a guarantee that an audit carried out in accordance with the Auditor-General's Auditing Standards will always detect a material misstatement when it exists. Misstatements are differences or omissions of amounts or disclosures, and can arise from fraud or error. Misstatements are considered material if, individually or in the aggregate, they could reasonably be expected to influence the decisions of readers, taken on the basis of these financial statements and the performance information.

For the budget information reported in the financial statements and the performance information, our procedures were limited to checking that the information agreed to the company's statement of intent.

We did not evaluate the security and controls over the electronic publication of the financial statements and the performance information.

As part of an audit in accordance with the Auditor-General's Auditing Standards, we exercise professional judgement and maintain professional scepticism throughout the audit. Also:

- We identify and assess the risks of material misstatement of the financial statements and the
 performance information, whether due to fraud or error, design and perform audit procedures
 responsive to those risks, and obtain audit evidence that is sufficient and appropriate to provide
 a basis for our opinion. The risk of not detecting a material misstatement resulting from fraud is
 higher than for one resulting from error, as fraud may involve collusion, forgery, intentional omissions,
 misrepresentations, or the override of internal control.
- We obtain an understanding of internal control relevant to the audit in order to design audit
 procedures that are appropriate in the circumstances, but not for the purpose of expressing an opinion
 on the effectiveness of the company's internal control.
- We evaluate the appropriateness of accounting policies used and the reasonableness of accounting estimates and related disclosures made by the Board of Directors.
- We evaluate the appropriateness of the reported performance information within the company's framework for reporting its performance.
- We conclude on the appropriateness of the use of the going concern basis of accounting by the Board of Directors and, based on the audit evidence obtained, whether a material uncertainty exists related to events or conditions that may cast significant doubt on the company's ability to continue as a going concern. If we conclude that a material uncertainty exists we are required to draw attention in our auditor's report to the related disclosures in the financial statements and the performance information or, if such disclosures are inadequate, to modify our opinion. Our conclusions are based on the audit evidence obtained up to the date of our auditor's report. However, future events or conditions may cause the company to cease to continue as a going concern.
- We evaluate the overall presentation, structure and content of the financial statements and the
 performance information, including the disclosures, and whether the financial statements and the
 performance information represent the underlying transactions and events in a manner that achieves
 fair presentation.



We communicate with the Board of Directors regarding, among other matters, the planned scope and timing of the audit and significant audit findings, including any significant deficiencies in internal control that we identify during our audit.

Our responsibilities arise from the Public Audit Act 2001.

Other Information

The Board of Directors is responsible for the other information. The other information comprises the information included on pages 4 to 9, 16 to 58 and 87 to 91, but does not include the financial statements and the performance information, and our auditor's report thereon.

Our opinion on the financial statements and the performance information does not cover the other information and we do not express any form of audit opinion or assurance conclusion thereon.

In connection with our audit of the financial statements and the performance information, our responsibility is to read the other information. In doing so, we consider whether the other information is materially inconsistent with the financial statements and the performance information or our knowledge obtained in the audit, or otherwise appears to be materially misstated. If, based on our work, we conclude that there is a material misstatement of this other information, we are required to report that fact. We have nothing to report in this regard.

Independence

We are independent of the company in accordance with the independence requirements of the Auditor-General's Auditing Standards, which incorporate the independence requirements of Professional and Ethical Standard 1(Revised): Code of Ethics for Assurance Practitioners issued by the New Zealand Auditing and Assurance Standards Board.

Other than the audit, we have no relationship with, or interests in, the company.

Brent Manning

KPMG

On behalf of the Auditor-General

Wellington, New Zealand

Other disclosures He whākitanga anō

Donations

A donation of \$3,000 was made to Kauri 2000 for the year ended 30 June 2021.

Net Tangible Assets

Net tangible assets per \$1,000 of listed bonds as at 30 June 2021 is \$6.86 (2020: \$7.09).

Earnings per security

Earnings per \$1,000 of bonds on issue as at 30 June 2021 is \$0.87 (2020: \$0.90).

Amount per security of final dividends

Not applicable

Spread of Quoted Security holders

Holding Range	Holder Count	Holder Count %	Holding Quantity	Holding Quantity %
10,000 to 49,999	426	45.61	\$ 10,381,000	0.08
50,000 to 99,999	187	20.02	\$13,111,000	0.1
100,000 to 499,999	212	22.7	\$42,439,000	0.31
500,000 to 999,999	25	2.68	\$17,352,000	0.13
1,000,000 to 9,999,999,999	84	8.99	\$13,596,717,000	99.39
Total	934	100.0	\$13,680,000,000	100.01

GRI Index


Tāpiritanga GRI

The GRI Standards are the world's most widely used sustainability reporting standard.

This is the second year LGFA has prepared its annual report in compliance with the GRI Standards. The following index is based on the GRI core option.

Disclosure title	Reference/Disclosure	
102-1. Name of the organisation	Page 16	
102-2. Activities, brands, products and services	Pages 16-27	
102-3. Location of headquarters	Page 91	
102-4. Location of operations	Page 91	
102-5. Ownership and legal form	Pages 16,62	
102-6. Markets served	Pages 4-6, 10-15, 16-27, New Zealand	
102-7. Scale of the organisation	Pages 4-6, 16-32, 60	
102-8. Information on employees and other workers	Pages 49, 51, 81	
102-9. Supply chain	Pages 16-27	
102-10. Significant changes to the organization and its supply chain	None	
102-11. Precautionary Principle or approach	Page 40	
102-12. External initiatives	Page 44	
102-13. Membership of Associations	Financial Service Providers Register	
102-14. Statement from senior decision-maker	Pages 4-6	
102-16. Values, principles, standards, and norms of behaviour	Pages 44-53	
102-18. Overview of Governance Structure	Page 17	
102-40. List of stakeholder groups	Pages 4-7, 10-15, 28-32, 53	
102-41. Collective bargaining agreements	None	
102-42. Identifying and selecting stakeholders	Page 34	
102-43. Approach to stakeholder engagement	Pages 34-38	

102-44. Key topics and concerns raised	Page 34		
102-45. Entities included in the consolidated financial statements	Page 62		
102-46. Defining report content and topic Boundaries	Page 34		
102-47. List of material topics	Pages 34-38		
102-48. Restatements of information	None		
102-49. Changes in reporting	None		
102-50. Reporting period	1 July 2020 to 30 June 2021		
102-51. Date of most recent report	2020 Annual Report		
102-52. Reporting cycle	Annual		
102-53. Contact point for questions regarding the report	lgfa@lgfa.org.nz		
2-54. Claims of reporting in accordance with the GRI Standards The report has been in accordance with standards: core op			
102-55. GRI content index	Page 88		
102-56. External assurance	None		
Cost effective funding	Pages 4-6, 10-15, 28		
Culture, ethics and governance	Pages 34-38, 44-53		
Transparency and disclosure	Pages 4-6, 34-38, 44-53, 54-57		
Environmental and social impact of lending	Pages 4-6, 34-38, 40-42		
Health & safety and wellbeing	Pages 11, 14-15, 34-38, 52		
Collaboration and local engagement	Pages 4-6, 12, 34-36		
Financial markets best practice and influence	Pages 4-6, 10-15, 44-57		
Diversity and inclusion	Pages 4-6, 49		
Capability and development	Pages 4-6, 49		
Carbon footprint	Pages 34-38		
Health and Safety and Wellbeing			
403-1 Occupational health and safety management system	Page 52		
403-9 Work-related injuries	Page 14		
403-10 Work-related ill health	Page 14		
Diversity and Inclusion			
405-1 Diversity of governance bodies and employees	Page 49		
405-2 Ratio of basic salary and remuneration of women to men	Page 51		
Capability and Development			
404-2 Programs for upgrading employee skills and transition Page 49 assistance programs			





Directory

Rārangi tauwaea

Postal address

P.O. Box 5704 Lambton Quay Wellington 6145

Office Hours

Monday through Friday, 09.00-17.00 hrs **Except Public Holidays**

Main Phone

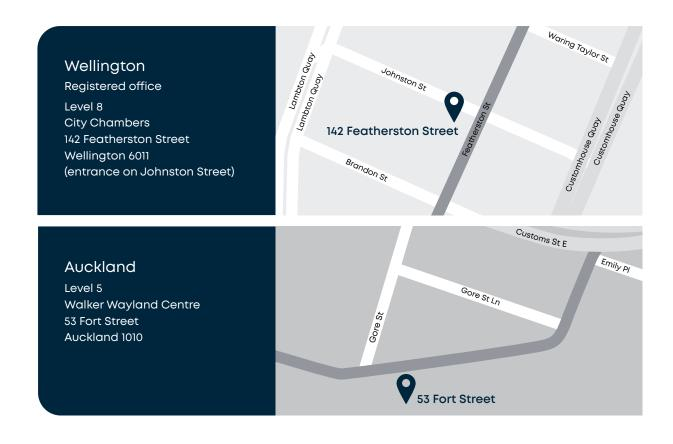
+64 4 974 6530

General Enquiries

lgfa@lgfa.co.nz

Staff E-Mail Addresses

firstname.lastname@lgfa.co.nz





lgfa.co.nz

Message from the Chair and Chief Executive

Performance highlights 8

Performance against objectives 10

About us 16

LGFA bonds on issue 22

Member councils 28

Sustainability at LGFA 34

Green, social and sustainability lending 40

Corporate governance 44

Managing risk 54

Financial statements 58

Statement of comprehensive income 59

Statement of changes in equity 59

Statement of financial position 60

Statement of cash flows 61

Notes to the financial statements 62

Auditor's report 83

Other disclosures 87

GRI Index 88 Directory 91